



Sollysta White Moulded Page 14



Sollysta For Specific Equipment Page 27



Sollysta Part M Page 26



Sollysta Grid Page 23



Sollysta Decorative Raised Plate Options Page 28



Sollysta Decorative Flat Plate Options Page 29



Sollysta Decorative Brushed Steel Page 28



Sollysta Decorative Polished Steel Page 28



Sollysta Decorative
Grid
Page 46



Sollysta Metalclad Grey Page 48



Sollysta IP66 Sockets Page 54



Sollysta IP66 Switches Page 54



Junction Boxes Page 55



Ceiling
Accessories
Page 56



### Wiring Accessories

Sollysta offers a complete range of wiring solutions for any application with our White Moulded, Decorative, Grid, IP66 and Metaclad ranges.

Specifically designed to inspire confidence, the modern design combines stylish aesthetics and quality without compromising on functionality, reliability or safety.

All of the hallmark features run consistently throughout the range, including the unique neutral loop terminal on the switch and the patented three pin shutter mechanism on the sockets for additional safety. Moulded cable lead-ins, captive and backed off terminal screws, wire end stops and in-line terminals have all been designed to ease installation, saving time on site.

## Sollysta Twin Socket USB A+C





### Moulded

See pages 16 & 26





### **Decorative**

See page 32





### **Metalclad**

See page 49



### **Technical characteristics - USB Charging Ports**

Number of Ports2Intelligent ConnectionYesUSB Output Power15.5WUSB Output Voltage5.0 V d.c.Standby Power Consumption≤0.15WOverload Protection on Output2 .8±0.3A

### **Technical characteristics - Socket**

Standard BS 1363-2 Voltage Rating 220-240V a.c.

Current Rating 13A per Socket Outlet

Terminal Capacity 3 x 2.5mm<sup>2</sup>

3 x 4.0mm<sup>2</sup> 2 x 6.0mm<sup>2</sup>

Earth Twin Earth

Switching Double Pole Switching Mechanism

The latest addition to the range includes a twin port USB-A+C, providing a total maximum of 3.1A charging capacity at 5V d.c.

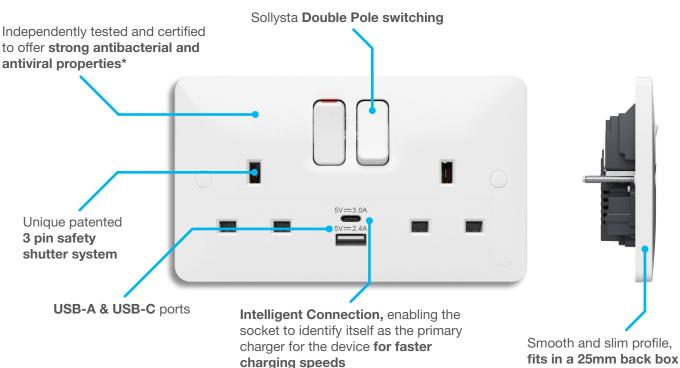
Our intelligent connection ensures optimum charging performance. The dual USB adapter communicates with the USB device identification circuitry. This allows the USB socket to identify itself as a dedicated charger for the connected USB devices.


The twin socket itself is in common with all Sollysta switched sockets, double pole in construction. A double pole socket switches both the live and the neutral conductors to ensure safe isolation of the plugged in appliance.

In addition the socket features the Sollysta patented 3 pin safety shutter system.



### **Product Features**





clauses of BS 1363-2:2016 + Annex and deemed to comply





Today, it is increasingly likely that there is a decorative light fitting or even downlighters fitted in place of a standard pendant. These fittings are rarely provided with a neutral loop terminal.

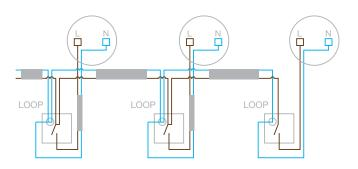
It has also become popular to make the loop connection at the switch. This has the advantage of the connections being accessible and at a more convenient working height.

However, this leaves the problem of terminating the neutral conductor.

One solution is to connect the neutral to a connector block inside the wall box, which takes up extra space.

Our solution is the Sollysta light switch which has a unique neutral loop terminal, built in.





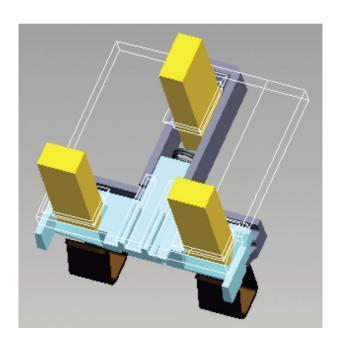
As can be seen from the diagram the neutrals are looped through the switches with a single line and neutral to each light fitting.

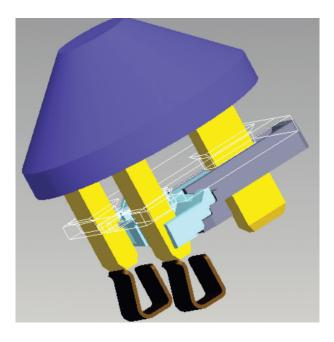
### One of the fundamental requirements of the BS 7671 Wiring Regulations is to provide basic protection against electric shock.


Socket outlets have apertures for plug pins and therefore will have a shutter mechanism that prevents access to live parts unless the earth pin is also present and has been inserted first. This however can be either intentionally or inadvertently defeated by inserting something into the earth pin aperture.

Sollysta sockets have a unique patented shutter system that not only requires the earth pin to be inserted first, but the simultaneous insertion of the live and neutral pins as well, before the shutter mechanism is activated.

This enhances safety by making it difficult to defeat the mechanism and therefore reducing the risk of electric shock.








## **Unique Safety Shutters**

## Sollysta Wiring Accessories

In addition to the aesthetics for the home owner and specifier, Sollysta has been designed to make the installation easier for the installer. Terminals designed to face in the same direction with lead-ins for wiring, backed out screws held captive to prevent loss, wire end stops and clear identification all help make the wiring and cabling much easier, helping to save time on site.



### 01 Terminals

The terminals all face in the same direction, removing the need to rotate the product during installation.





### 02 Terminal Screws

Terminal screws are supplied in the backed out position to save installation time and are also held captive within the moulding so they won't be lost.

### 03 Lead-ins

Moulded lead-ins help to guide the driver blade to the screw head.



### 04 Wire End Stops

A positive wire end stop provides added security of connection.



### 05 Projection

The range has been designed to offer the shallowest projection possible in the back box, maximising space for cabling.

## Maintenance Free Junction Box

### See page 55

The Maintenance Free Junction Box provides a secure and maintenance free means of connecting fixed wiring in any indoor application, whether it be under floor applications, between ground and first floor in houses, or where the jointing of cables is used to aid rewiring. BS 7671 (Wiring Regulations) recognises equipment complying with an appropriate British Standard without further qualification. Therefore, a junction box marked is identified as a maintenance free accessory, which does not require further inspection, testing or maintenance after installation in a circuit.

The terminals accept and secure solid, stranded or flexible conductors from 0.5mm² to 4mm². Twin and CPC and flexible cords can all be mixed. You then secure the cage clamp terminal using a screwdriver or finger to push down on the push button.

The Maintenance Free junction box is ideal for use in residential and commercial buildings, refurbishments and re-wires, power and lighting circuits and circuits wired in sheathed cables.

The Maintenance Free junction box is unrivalled in today's market. No other junction box provides as many features that allow contractors to comply with the latest wiring regulations.



### **Screwless Terminations**

Tests on these terminals include long-term vibration, shock test, long term connection test, pull out, voltage drop, temperature rise and exposure to corrosive atmospheres




### Cable clamps

Cable clamps prevent strain on terminations and prevent exposed unsheathed conductors.



### **Breakout**

The simple breakouts on the base and lid allow you to select your cable entry points.



Recognising that junction boxes are used to supply the connection between fixed wiring and downlighters, we developed a junction box that will help contractors meet the needs of the regulations.

## Downlighter Junction Box

See page 55

The J501 is torpedo shaped to fit through a 58mm diameter hole in the ceiling. All the cables are securely clamped and they exit from either end of the junction box. This is in contrast to other junction boxes where the cables are generally not clamped and often exit at different angles, making it hard to push or pull them through the hole without risking damage or loosening the connections.

A loose or disconnected cable is a hidden danger with junction boxes. With an increasing drive for safety, such products have come under close inspection.

Wiring is fast and simple. The J501 fits comfortably in the hand and the cables can be clamped for easier connection. Cabling space is maximised with all the terminals arranged on one side and the upper wall on the lid hinges open 360° for unrestricted access.

For wiring, the three plate terminal style in the box is logical and easy to use and separate terminals for flexible cords and twin and CPC cables help prevent damage to smaller flexible conductors.

During installation all the cables are securely clamped, so there is no strain placed on the terminal connections and no risk of exposed unsheathed conductors. The cable clamps can be reversed to allow either single or double cable entry, which allows up to four flat and one flexible cable to be terminated.

### Safety Pendants & Lampholders

### See page 56



Our philosophy is to provide all of our pendants and lampholders with a safety J-slot mechanism which automatically disconnects power at the contacts when the lamp is removed.

This prevents electric shock due to accidental touching of the contacts when changing or installing lamps.

Safety Bayonet Cap Cord Grip Lampholders

Safety Straight Batten Lampholders

Safety Access Batten Lampholders

Safety Pendant Sets with Access Ceiling Rose

01 Lampholder & Skirt

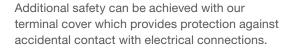
02 Ceiling Rose Cover

**03 Terminal Safety Cover** 

04 Terminal Plate



Safety Terminal Cover clips onto Terminal Plate enclosing live parts.



Safety is ensured with the clipable cover which shrouds all electrical connections whilst allowing removal of the ceiling rose cover for decorating or maintenance.

# Safety Pendant & Batten Lampholder with Terminal Safety Cover

Safety Lampholders Complete with Safety Covers

Pendant Set 6" with Safety Cover

Batten Lampholder with Safety Cover

## Wiring Accessories

Our expansive range of Sollysta Wiring Accessories have been designed from the beginning to be installer friendly, tactile & safe.

Connect cables and install lamps securely with our Ceiling Accessories and Junction Boxes.



| 05                              | Page |
|---------------------------------|------|
| Sollysta                        |      |
| White Moulded                   | 14   |
| Decorative                      | 28   |
| Metalclad                       | 48   |
| IP66                            | 54   |
| Junction Boxes                  |      |
| Maintenance Free Junction Boxes | 55   |
| Downlighter Junction Boxes      | 55   |
| Traditional Junction Boxes      | 55   |
| Ceiling Accessories             |      |
| Safety Lampholders              | 56   |
| Safety Pendants                 | 56   |
| Technical Pages                 | 58   |





WMPS11



WMPS12W



WMPS262



- Unique patented loop terminal allows neutral looping at the switch.
- Complies with BS EN 60669-1:2018, a.c only.
- 'X' rated No need to derate for fluorescent loads.
- Clear terminal markings: 1-way L1, 2-way L2
   Capacity of each terminal 2 x 4.0mm² conductors.
- For mounting boxes see selection chart on page 58.For multigang switches use of a 25mm mounting box will provide increased wiring space.
- Supplied with M3.5  $\times$  20mm long fixing screws and screw covers.
- Suitable for SBL circuits to a maximum of 100 W SBL

### 10AX Wall Switches

| Description                | Cat ref.   |
|----------------------------|------------|
|                            |            |
| 1 Gang 1 Way               | WMPS11     |
| 1 Gang 1 Way Printed 'Fan' | WMPS11/FAN |
| 1 Gang 2 Way               | WMPS12     |
| 2 Gang 2 Way               | WMPS22     |
| 3 Gang 2 Way               | WMPS32     |
| 4 Gang 2 Way               | WMPS42     |
| 6 Gang 2 Way               | WMPS62     |
| 1 Gang 2 Way Wide Rocker   | WMPS12W    |
| 2 Gang 2 Way Wide Rocker   | WMPS22W    |

### **Intermediate Switches**

| Description                                  | Cat ref. |
|--|----------|
| Intermediate Switch                          | WMPS16   |
| 10AX 2 Gang 2 Way & Intermediate Wall Switch | WMPS262  |



WMPS12RB

### **Push Switches**

| Description       | Cat ref. |
|-------------------|----------|
| Push Switches     |          |
| Retractive Switch | WMPS12R  |
| With Bell Symbol  | WMPS12RB |
| With Wide Rocker  | WMPS12RW |



### **Dimmer Plate Kits**

### Characteristics:

- Suitable for most D shaft push and rotary dimmer switch modules
- Maintains Sollysta aesthetic for a wide range of manufacturers switches
- Plate and matching button(s) supplied
- Supplied with M3.5  $\times$  30mm long fixing screws and screw covers.

| Description                           | Cat ref.  |
|---------------------------------------|-----------|
| 1 Gang Rotary Dimmer Switch Plate Kit | WMDRP1KIT |
| 2 Gang Rotary Dimmer Switch Plate Kit | WMDRP2KIT |
| 3 Gang Rotary Dimmer Switch Plate Kit | WMDRP3KIT |
| 4 Gang Rotary Dimmer Switch Plate Kit | WMDRP4KIT |



WMDRP1KIT (Each kit comes with matching button(s))

### **Rotary Push Button Dimmer Switches**

### Characteristics:

- Quick press for on/off with rotary dimming control.
- 1 or 2 way switching.
   Supplied with M3.5 x 30mm long fixing screws and screw covers.
- Complies with BS EN 60669-2-1 (excluding clause 26 EMC requirements).

### Mains Halogen

- Suitable for mains halogen lamps without the need for derating.
   Not suitable for fluorescent, LED or inductive loads.

### LED

- Leading edge functionality compatible with many dimmable LED lamps & fittings
- Thermal safety fuse for short circuit protection



WMDR1

| Description                              | Cat ref. |
|--|----------|
| Rotary Push Button Dimmer Switches (LED) |          |
| 1 Gang 400W                              | WMDR1L   |
| 2 Gang 250W                              | WMDR2L   |

Resistive Load for LED Applications

**WMRESLOAD** 

### **Isolator Switches**

### Characteristics:

- Complies with BS EN 60669-2-4
- Rated conditional short circuit current (Inc) 1500A tested with Hager MTN110 6kA B curve MCB.
- Capacity of each terminal 2 x 4.0mm<sup>2</sup> conductors.
- For mounting boxes see selection chart on page 58.
- Supplied with M3.5 x 20mm long fixing screws and screw covers.

| Description                     | Cat ref. |
|---------------------------------|----------|
| 3 Pole Isolator Switches        |          |
| Isolator Switch                 | WMPS3PI  |
| Isolator Switch with Fan Symbol | WMPS3PIF |



WMPS3PIF





WMSS82



WMS51



WMSS82-USBAC



WMS812LN



WMCC50



WMCC50N

### **Switched & Unswitched Socket Outlets**

### Characteristics:

- Unique patented three part safety shutter.
- Complies with BS 1363-2, a.c only.
- Double pole switching mechanism on switched sockets.
- Twin socket comes with twin earth as standard.
- All terminal screws grouped in-line and upward facing for ease of installation.
- Clear printed and engraved terminal markings.
- Capacity of each terminal: 3 x 4mm² conductors switched & unswitched (for other sized conductors see terminal capacities on page 59).
- Sockets with USB connections Warning: To avoid possible damage to the product or spurious insulation readings, please disconnect the product before carrying out insulation resistance testing.
- Sockets with USB connections: USB output: 5V d.c. 3.1A total max.
- For mounting boxes see selection chart on page 58.
- Supplied with M3.5  $\times$  30mm long fixing screws and screw covers.

| 13A 2 Gang Double Pole Dual Earth WN 13A 2 Gang Double Pole Dual Earth & Two USB Ports (Type A+A) WN 13A 2 Gang Double Pole Dual Earth & Two USB Ports (Type A +C) WN 10mm Spacer for 2 Gang Sockets WN 13A 2 Gang Double Pole Dual Earth Outboard Rockers WN 13A 1 Gang Double Pole Dual Earth Outboard Rockers WN 13A 2 Gang Double Pole Dual Earth with LED Indicator WN 13A 2 Gang Double Pole Dual Earth Outboard Rockers & LED Indicator WN 13A 2 Gang Double Pole Dual Earth Outboard Rockers & LED Indicator WN 15A 1 Gang WN Key Switch Sockets | t ref.      |
|--|-------------|
| 13A 2 Gang Double Pole Dual Earth  13A 2 Gang Double Pole Dual Earth & Two USB Ports (Type A+A)  13A 2 Gang Double Pole Dual Earth & Two USB Ports (Type A+C)  13A 2 Gang Double Pole Dual Earth & Two USB Ports (Type A +C)  10mm Spacer for 2 Gang Sockets  WN  13A 2 Gang Double Pole Dual Earth Outboard Rockers  WN  13A 1 Gang Double Pole With LED Indicator  WN  13A 2 Gang Double Pole Dual Earth with LED Indicator  WN  13A 2 Gang Double Pole Dual Earth Outboard Rockers & LED Indicator  WN  15A 1 Gang  WN  Key Switch Sockets            |             |
| 13A 2 Gang Double Pole Dual Earth & Two USB Ports (Type A+A)  13A 2 Gang Double Pole Dual Earth & Two USB Ports (Type A+C)  10mm Spacer for 2 Gang Sockets  WN  13A 2 Gang Double Pole Dual Earth Outboard Rockers  WN  13A 1 Gang Double Pole Dual Earth Outboard Rockers  WN  13A 2 Gang Double Pole Dual Earth with LED Indicator  WN  13A 2 Gang Double Pole Dual Earth Outboard Rockers & LED Indicator  WN  13A 2 Gang Double Pole Dual Earth Outboard Rockers & LED Indicator  WN  15A 1 Gang  WN  Key Switch Sockets                             | MSS81       |
| 13A 2 Gang Double Pole Dual Earth & Two USB Ports (Type A +C)  10mm Spacer for 2 Gang Sockets  WN  13A 2 Gang Double Pole Dual Earth Outboard Rockers  WN  13A 1 Gang Double Pole with LED Indicator  WN  13A 2 Gang Double Pole Dual Earth with LED Indicator  WN  13A 2 Gang Double Pole Dual Earth Outboard Rockers & LED Indicator  WN  13A 2 Gang Double Pole Dual Earth Outboard Rockers & LED Indicator  WN  15A 1 Gang  WN  Key Switch Sockets   | MSS82       |
| 10mm Spacer for 2 Gang Sockets WN 13A 2 Gang Double Pole Dual Earth Outboard Rockers WN 13A 1 Gang Double Pole with LED Indicator WN 13A 2 Gang Double Pole Dual Earth with LED Indicator WN 13A 2 Gang Double Pole Dual Earth Outboard Rockers & LED Indicator WN 15A 1 Gang WN Key Switch Sockets  | MSS82USB    |
| 13A 2 Gang Double Pole Dual Earth Outboard Rockers  WN 13A 1 Gang Double Pole with LED Indicator  WN 13A 2 Gang Double Pole Dual Earth with LED Indicator  WN 13A 2 Gang Double Pole Dual Earth With LED Indicator  WN 13A 2 Gang Double Pole Dual Earth Outboard Rockers & LED Indicator  WN 15A 1 Gang  WN  Key Switch Sockets   | MSS82-USBAC |
| 13A 1 Gang Double Pole with LED Indicator  13A 2 Gang Double Pole Dual Earth with LED Indicator  WN  13A 2 Gang Double Pole Dual Earth Outboard Rockers & LED Indicator  WN  15A 1 Gang  WN  Key Switch Sockets  | MUSBS       |
| 13A 2 Gang Double Pole Dual Earth with LED Indicator  13A 2 Gang Double Pole Dual Earth Outboard Rockers & LED Indicator  WN 15A 1 Gang  WN  Key Switch Sockets  | MSS820      |
| 13A 2 Gang Double Pole Dual Earth Outboard Rockers & LED Indicator  WN  15A 1 Gang  WN  Key Switch Sockets   | MSS81N      |
| 15A 1 Gang WN Key Switch Sockets   | MSS82N      |
| Key Switch Sockets   | MSS82ON     |
|  | MSS115      |
| 13A Double Pole Key Switch Socket with LED Indicator  WN   |             |
|  | MS812LN     |
| Unswitched Socket Outlets  |             |
| 5A 1 Gang WM   | VIS51       |
| 13A 1 Gang WM  | VIS81       |
| 13A 2 Gang Dual Earth WM   | MS82        |

### Cooker Control Unit

### Characteristics:

- Complies with BS 4177.
- Switch and socket are double pole.
- Twin earth as standard.
- Main switch is suitable for isolation.
- All terminals are upward facing for ease of installation.
- Clearly printed terminal marking.
- Capacity of terminals: 2 x 6.0mm², 1 x 16.0mm².
- For mounting boxes see selection chart on page 58.
- Supplied with M3.5 x 30mm long fixing screws and screw covers.

| Description                                | Cat ref. |
|--|----------|
| 45A Cooker Control Unit                    | WMCC50   |
| 45A Cooker Control Unit with LED Indicator | WMCC50N  |



### WMP2FO

### **Outlet Plates**

### **Characteristics:**

- Complies with BS 5733
- Terminal capacity: 20A 2 x 6.0mm², 45A 2 x 10.0mm² conductors
- 20A plate features 2 separate terminals for each of Line, Neutral and Earth so flexible and fixed wiring do not occupy the same terminal.
- Single screw fast fix cable clamp.
- Supplied with M3.5 x 30mm long fixing screws and screw covers.
- 45A features large open brass terminals for ease of installation.
- Protective red washer must be used under cable clamp to prevent damage to cable.

| Description                            | Cat ref. |
|--|----------|
| Outlet Plates                          |          |
| 20A Flex Outlet Plate                  | WMP2FO   |
| 45A Cooker Cable Outlet with Terminals | WMP50FO  |



### Switched & Unswitched Fused Connection Units (13A)

### Characteristics:

- Complies with BS 1363-4.
- Single screw fast fix cable clamp, accommodates up to 2.5mm² flexible cord.
- All terminals are upward facing with clearly printed terminal markings for ease of installation.
- Capacity of each terminal 2 x 6.0mm<sup>2</sup> conductors.
- Supplied with M3.5 x 30mm long fixing screws and screw covers.
- For mounting boxes see selection chart on page 58.
- We also offer a bespoke printing service for your individual requirements. Please contact our Estimation Team on 01952 675594 for further details.

### Note: For constant 3kW loads not requiring overload protection, consideration should be given to the use of 20A DP switches instead (page 18).





| 13A Unswitched Fused Connection Units - Printed Text |          |
|--|----------|
| Printed - 'Plinth Heater'                            | WMSU83PH |
| Printed - 'Storage Heater'                           | WMSU83SH |



| Printed 'Boiler'          | WMSSU83/BO       |
|---------------------------|------------------|
| Printed 'Central Heating' | WMSSU83/CTLHTG   |
| Printed 'Dishwasher'      | WMSSU83/DW       |
| Printed 'Extract Fan'     | WMSSU83/EF       |
| Printed 'Fan'             | WMSSU83/FAN      |
| Printed 'Fridge Freezer'  | WMSSU83/FF       |
| Printed 'Freezer'         | WMSSU83/FRE      |
| Printed 'Fridge'          | WMSSU83/FRI      |
| Printed 'Heating'         | WMSSU83/HTG      |
| Printed 'Heater'          | WMSSU83/HTR      |
| Printed 'Shower Pump'     | WMSSU83/SHWRPUMF |
| Printed 'Socket Below'    | WMSSU83/SKTBELOW |
| Printed 'Tumble Dryer'    | WMSSU83/TD       |
| Printed 'Washing Machine' | WMSSU83/WM       |



| TOA SWITCHER I used Soffiection Onlis with Flex Outlet - Fillited Text |               |
|--|---------------|
| Printed 'Boiler'   | WMSSU83FO/BO  |
| Printed 'Dishwasher'   | WMSSU83FO/DW  |
| Printed 'Extractor Fan'  | WMSSU83FO/EF  |
| Printed 'Fridge Freezer'   | WMSSU83FO/FF  |
| Printed 'Freezer'  | WMSSU83FO/FRE |
| Printed 'Fridge'   | WMSSU83FO/FRI |
| Printed 'Heating'  | WMSSU83FO/HTG |
| Printed 'Heater'   | WMSSU83FO/HTR |
| Printed 'Tumble Dryer'   | WMSSU83FO/TD  |
| Printed 'Washing Machine'  | WMSSU83FO/WM  |
|  |               |



WMSSU83



WMSSU83N



WMSU83FO



WMSSU83-DW



WMSSU83FO/FF

Continued overleaf

Printed 'Boiler'

Printed 'Fan'

Printed 'Freezer

Printed 'Fridge'

Printed 'Hob'

Printed 'Heating'

Printed 'Boiler'

Printed 'Fan'

Printed 'Freezer

Printed 'Fridge'

Printed 'Heating'

Printed 'Tumble Dryer'

Printed 'Washing Machine'

Printed 'Hob'

Printed 'Dishwasher'

Printed 'Extractor Fan'

Printed 'Tumble Dryer'

Printed 'Washing Machine'

Printed 'Dishwasher'

Printed 'Extractor Fan'



Cat ref.

WMSSU83N/BO

WMSSU83N/DW

WMSSU83N/EF

WMSSU83N/FAN

WMSSU83N/FRE

WMSSU83N/FRI

WMSSU83N/HB

WMSSU83N/TD

WMSSU83N/WM

WMSSU83FON/BO

WMSSU83FON/DW

WMSSU83FON/EF

WMSSU83FON/FAN

WMSSU83FON/FRE

WMSSU83FON/FRI

WMSSU83FON/HB

WMSSU83FON/HTG WMSSU83FON/TD

WMSSU83FON/WM

WMDP85FON

WMSSU83N/HTG



WMSSU83N/HB

# BOILER

WMSSU83FON/BO

### **Double Pole Switches (20A)**

### Characteristics:

Printed 'Waterheater'

- Complies with BS EN 60669-1, a.c. only.
- Single screw fast fix cable clamp, accommodates up to 2.5mm² flexible cord.
- All terminals are upward facing with clearly printed terminal markings for ease of installation.

13A Switched Fused Connection Units with LED Indicator & Flex Outlet - Printed Text

Unswitched & Switched Fused Connection Units (13A) - Continued

13A Switched Fused Connection Units with LED Indicator - Printed Text

- Capacity of each terminal 2 x 6.0mm<sup>2</sup> conductors.
- For mounting boxes see selection chart on page 58.
- Supplied with M3.5 x 30mm long fixing screws and screw covers.
- We also offer a bespoke printing service for your individual requirements. Please contact our Estimation Team on 01952 675594 for further details.



WMDP84FON

| Description  | Cat ref.                  |
|--|---------------------------|
| 20A Double Pole Switches   |                           |
| 20A Double Pole Switch   | WMDP84                    |
| With Flex Outlet   | WMDP84FO                  |
| With LED Indicator   | WMDP84N                   |
| With LED Indicator & Flex Outlet   | WMDP84FON                 |
| 20A Double Pole Switches - Printed Text                                    |                           |
| Printed 'Dishwasher'   | WMDP84/DW                 |
| Printed 'Freezer'  | WMDP84/FRE                |
| Printed 'Fridge'   | WMDP84/FRI                |
| Printed 'Tumble Dryer'   | WMDP84/TD                 |
| Printed 'Washing Machine'  | WMDP84/WM                 |
| 20A Double Pole Switches with Flex Outlet - Printed Text Printed 'Freezer' | WMDP84FO/FRE WMDP84FO/FRI |
| Printed 'Fridge'   | WMDP84FO/FRI              |
| 20A Double Pole Switches with LED Indicator & Flex Outlet                  | t - Printed Text          |
| Printed 'Dishwasher'   | WMDP84FON/DW              |
| Printed 'Fan'  | WMDP84FON/FAN             |
| Printed 'Freezer'  | WMDP84FON/FRE             |
| Printed 'Fridge'   | WMDP84FON/FRI             |
| Printed 'Tumble Dryer'   | WMDP84FON/TD              |
|  |                           |



### Double Pole Switches (20A) (Continued)

### 20A Double Pole Switches with LED Indicator - Printed Text

| Printed 'Dishwasher'      | WMDP84N/DW  |
|---------------------------|-------------|
| Printed 'Fan'             | WMDP84N/FAN |
| Printed 'Freezer'         | WMDP84N/FRE |
| Printed 'Fridge'          | WMDP84N/FRI |
| Printed 'Tumble Dryer'    | WMDP84N/TD  |
| Printed 'Washing Machine' | WMDP84N/WM  |
| Printed 'Waterheater'     | WMDP85N     |



WMDP85N

### Double Pole Switches (20A) with Isolator Function

### Characteristics:

- Complies with BS EN 60669-2-4.
- Rated conditional short circuit current (Inc) 1500A tested with Hager MTN150 6kA B curve MCB.
- All terminals are upward facing with clearly printed terminal markings for ease of installation.
- Capacity of each terminal 2 x 6mm², 1 x 10mm².
- For mounting boxes see selection chart on page 58.
- WM & WR references supplied with M3.5 x 30mm long fixing screws.
- WF references supplied with M3.5  $\times$  20mm long fixing screws.

|   | WATER HEATER<br>OFF O | <b>→</b> ⊦ |
|---|-----------------------|------------|
| 0 |                       | 0          |
|   | ON I                  |            |
|   |                       |            |

WMDP85NI

| Description                                     | Cat ref.  |
|---|-----------|
| 20A Double Pole Switches with Isolator Function |           |
| 20A Double Pole Switch Isolation Function       | WMDP84I   |
| Isolation Function & Flex Outlet                | WMDP84F0I |
| Isolation Function & LED Indicator              | WMDP84NI  |

### 20A Double Pole Switches with Isolator Function- Printed Text

Isolation Function & LED Indicator, Printed WATER HEATER WMDP85NI

### 20A Double Pole Switches with Isolator Function with Flex Outlet - Printed Text

| Isolation Function & LED Indicator & Flex Outlet            | WMDP84FONI |
|---|------------|
| Isolation Function LED & Flex Outlet, Printed WATER HEATER' | WMDP85FONI |

### Double Pole Switches (50A)

### Characteristics:

- Complies with BS EN 60669-2-4.
- Rated conditional short circuit current (I $_{\rm NC}$ ) 1500A tested with Hager **MTN150** 6kA B curve MCB.
- All terminal screws upward facing for ease of installation.
- Clearly printed terminal marking.
- Capacity of each terminal: 2 x 6mm<sup>2</sup>, 1 x 10mm<sup>2</sup>.
- For mounting boxes see selection chart on page 58.
- Supplied with M3.5 x 30mm long fixing screws and screw covers.
- We also offer a bespoke printing service for your individual requirements. Please contact our Estimation Team on 01952 675594 for further details.



WMDP50N

| Description                          | Cat ref. |
|--------------------------------------|----------|
| 50A Double Pole Switches             |          |
| With LED Indicator (1 Gang)          | WMDP50N  |
| Vertical with LED Indicator (2 Gang) | WMDP50VN |

### 50A Double Pole Switches with LED Indicator - Printed Text

| Printed 'Cooker' | WMDP50N/CK |
|------------------|------------|
| Printed 'Hob'    | WMDP50N/HB |
| Printed 'Oven'   | WMDP50N/OV |
| Printed 'Shower' | WMDP50N/SH |

### 50A Double Pole Vertical Switches with LED Indicator - Printed Text

| Printed 'Cooker' (2 Gang) | WMDP50VN/CK |
|---------------------------|-------------|
| Printed 'Hob' (2 Gang)    | WMDP50VN/HB |
| Printed 'Oven' (2 Gang)   | WMDP50VN/OV |



WMDP50N/SH





WMSO100

### **Shaver Socket**

### **Characteristics:**

- Complies with BS EN 61558-2-5.
- Shaver socket terminal capacity (to BS6004) 3 x 1.0mm², 2 x 1.5mm², 1 x 2.5mm²
- Designed for use in bathrooms and shower rooms and incorporates a double wound transformer for an earth free supply.
- Designed to supply electric shavers rated 50 VA or less.
- Input 230V a.c. output dual voltage 230V a.c. and 115V a.c. outlets. Rating 20VA on either voltage.
- Primary circuit protected by a self resetting thermal overload device.
- Insertion of shaver plug automatically switches on the transformer.
- Supplied with M3.5 x 30mm long fixing screws and screw covers.

| Description                | Cat ref. |
|----------------------------|----------|
| Shaver Socket 115/230 Volt | WMSO100  |



WMBTM

### Telephone & Data

### Characteristics:

- BT sockets comply with BS 6312-2.
- Supplied with fitted cable tie.
- Quick connection with insulation displacement terminals.
- Clearly printed terminal marking.
- Supplied with M3.5 x 20mm long fixing screws and screw covers.

| Description                   | Cat ref. |
|-------------------------------|----------|
| Telephone & Data              |          |
| BT Master Telephone Outlet    | WMBTM    |
| BT Secondary Telephone Outlet | WMBTS    |
| RJ11 Socket                   | WMRJ11   |
| RJ45 Socket                   | WMRJ45   |
| IDC Tools (bag of 10)         | IDCTOOL  |



WMQX

### TV & Satellite

### Characteristics:

- TV outlets comply with BS 3041.
- Satellite outlets comply with BS EN 50083-2.
- Fully screened.
- DAB compatible.
- Supplied with M3.5 x 20mm fixing screws.

| Description   | Cat ref. |
|---|----------|
| TV & Satellite  |          |
| Single F Type Satellite Outlet Screened                 | WMSAT    |
| Single Co-Ax TV Socket Outlet Male                      | WMTVM    |
| Single Co-Ax TV Socket Outlet Female                    | WMTVF    |
| Double TV & FM/DAB Co-Ax Socket Outlet                  | WMDX     |
| Triplexer TV, FM/DAB & Satellite Outlet                 | WMTX     |
| Quadplexer TV. FM/DAB. Satellite 1 & Satellite 2 Outlet | WMQX     |



### **Euro Style Accommodation Plates**

### Characteristics:

- Carrier plates facilitate installation of industry standard modules.
- Easy to configure for all applications.
- Robust retention of modules in operation.
- Quick release of modules for maintenance.

| Description                     | Cat ref. |
|---------------------------------|----------|
| Euro Style Accommodation Plates |          |
| 1 Module                        | WMP1EU   |
| 2 Modules                       | WMP2EU   |
| 4 Modules                       | WMP4EU   |



WMP2EU

### **Euro Style Modules**

### **Characteristics:**

- Please note: these euro modules are industry standard units and are not colour matched to Sollysta plates.

| Description                                   | Mod Width | Cat ref. (White) | Cat ref. (Black) |
|---|-----------|------------------|------------------|
| Euro Style Modules                            |           |                  |                  |
| BT Telephone Master                           | 1         | WMMBTM           | WMMBTMB          |
| BT Telephone Secondary                        | 1         | WMMBTS           | WMMBTSB          |
| RJ11 - Modem                                  | 1         | WMMRJ11          | WMMRJ11B         |
| RJ45 - Cat 6 UTP                              | 1         | WMMRJ45          | WMMRJ45B         |
| Phono Plugs - Red/Black - Gold Plated         | 1         | WMMPP            | -                |
| Speaker Terminal Posts - Gold Plated          | 1         | WMMSP            | -                |
| Single IEC Female Non Isolated                | 1         | WMMTVF           | WMMTVFB          |
| Single IEC Male Non Isolated                  | 1         | WMMTVM           | WMMTVMB          |
| Single Satellite F Connector                  | 1         | WMMSAT           | WMMSATB          |
| Single Blank                                  | 1         | WMMB             | WMMBB            |
| PIR Occupancy Sensor 5m                       | 1         | WMMPIR05X        | -                |
| PIR Occupancy Sensor 10m                      | 1         | WMMPIR10X        | -                |
| HDMI  | 2         | WMMHDMI          | WMMHDMIB         |
| Triplexer - TV, Satellite & FM Radio          | 2         | WMMTX            | WMMTXB           |
| Quadplexer - TV, Satellite, FM Radio & Return | 2         | WMMQX            | WMMQXB           |



WMMBTM WMMSAT



WMMQXB





WMCS11

### **Light Switches**

### **Characteristics:**

- Complies with BS EN 60669-1.
- 'X' rated no need to de-rate for fluorescent loads.
- Earth terminal in base.
- Switch will operate at up to an angle of 45°.
- Pull cords 1.5m long.
- Capacity of each terminal: 2 x 1.5mm² conductors.

| Description       | Cat ref. |
|-------------------|----------|
| 6A Ceiling Switch |          |
| 1 Way             | WMCS11   |
| 2 Way             | WMCS12   |



WMCS3PIF

### **Fan Isolator Switches**

### Characteristics:

- Complies with BS EN 60669-2-4.
- Terminal capacity: 3 x 1.5mm<sup>2</sup>.
- Supplied with M3.5 x 30mm long fixing screws and screw covers.

| Description                          | Cat ref. |
|--------------------------------------|----------|
| 10A 3 Pole Ceiling Switch            |          |
| Printed with Fan Symbol & 'Isolator' | WMCS3PIF |
| Printed 'Isolator'                   | WMCS3PI  |
| Printed with Fan Symbol              | WMCS3PF  |



WMCS50N

### **Shower Switches**

### Characteristics:

- Complies with BS EN 60669-2-4.
- Rated conditional short circuit current ( $I_{nO}$ ) 1500A tested with Hager **MTN150** 6kA B Curve MCB. Suitable for use with showers up to 11.5kW.
- Position of the contacts shown by flag indicator.
- Supplied with M3.5  $\times$  30mm fixing screws.
- Capacity of each terminal:  $1 \times 16 \text{mm}^2$  conductors.

| Description                             | Cat ref. |
|---|----------|
| 50A 2 Pole Isolating with LED Indicator | WMCS50N  |



PULLCORD

### **Accessories for Ceiling Switches**

| Description            | Cat ref. |
|------------------------|----------|
| Single Spare Pull Cord | PULLCORD |



### **Grid Plates**

| Description                    | Cat ref. |
|--------------------------------|----------|
| Grid Plates                    |          |
| 1 Gang                         | WMGP1    |
| 2 Gang                         | WMGP2    |
| 3 Gang                         | WMGP3    |
| 4 Gang                         | WMGP4    |
| 6 (2 x 3) Gang                 | WMGP6    |
| 8 (2 x 4) Gang Grid Plate      | WMGP8    |
| 1 Gang Grid Plate Grey         | WMGP1G   |
| 2 Gang Grid Plate Grey         | WMGP2G   |
| 3 Gang Grid Plate Grey         | WMGP3G   |
| 4 Gang Grid Plate Grey         | WMGP4G   |
| 6 (2 x 3) Gang Grid Plate Grey | WMGP6G   |
| 8 (2 x 4) Gang Grid Plate Grey | WMGP8G   |



WMGP2

### **Grid Frames**

| Description | Cat ref. |
|-------------|----------|
| 1 Gang      | WMGF1    |
| 2 Gang      | WMGF2    |
| 3/4 Gang    | WMGF34   |



WMGF34

### **Grid Switches**

### Characteristics:

- Complies with BS EN 60669-1:2018 switches, BS 5733 fuse carrier.
- Shallowest switch modules which clip in from the front for ease of installation and maintenance.
- Terminal screw can be accessed with modules clipped into frames.
- Frames locate to finished wall level.
- Frames clip together to ease alignment for 6 gang and 8 gang applications.

   20A Switches suitable for SBL circuits to a maximum of 250W SBL.
- We also offer a bespoke printing service for your individual requirements. Please contact our Sales Service Centre on 01952 675612 for further details.

| Description  | Cat ref. White Insert | Cat ref. Black Insert |
|--|-----------------------|-----------------------|
| Grid Switches  |                       |                       |
| Blank Module   | WMGB1                 | -                     |
| 20AX 2 Way Single Pole Switch                                | WMGS12                | -                     |
| 20A Intermediate Switch                                      | WMGS16                | -                     |
| 20A 2 Way Retractive Switch                                  | WMGS22R               | -                     |
| 20A 1 Way Double Pole Switch                                 | WMGSDP2               | -                     |
| 20A 1 Way Double Pole Switch with LED Indicator              | WMGSDP2N              | -                     |
| 20A Double Pole Key Switch                                   | WMGKS                 | -                     |
| 20A Double Pole Key Switch Printed 'Emergency Lighting Test' | WMGKS/EL              | -                     |
| 13A Fuse Carrier   | WMGFU13               | -                     |
| Dimmer Slave Switch  | WMGSD1S               | WMGSD1SB              |
| Dimmer Switch Leading Edge                                   | WMGSD1L               | WMGSD1LB              |
| Dimmer Switch Trailing Edge                                  | WMGSD1T               | WMGSD1TB              |
| Red Indicator  | WMINDRED              | WMINDREDB             |
| 2 Way & Centre Off Latching Switch                           | WMGS13L               | WMGS13LB              |
| 2 Way & Centre Off Latching Switch Red Rocker                | WMGS13LR              | -                     |
| 2 Way & Centre Off Retractive Switch                         | WMGS13R               | WMGS13RB              |
| 2 Way & Centre Off Retractive Switch Red Rocker              | WMGS13RR              | -                     |
| 13A Fused Connection Unit Unswitched with LED Indicator      | WMGSU83N              | -                     |



WMGKS



WMGB1



WMINDRED



Cat ref White Insert Cat ref Black Insert



WMGSDP2/CHD



WMGSDP2/EF



WMGSDP2B/DW



WMGSDP2NB-WM

### **Grid Switches (Continued)**

### **Characteristics:**

Description

- Complies with BS EN 60669-1:2018 switches, BS 5733 fuse carrier.
- Shallowest switch modules which clip in from the front for ease of installation and maintenance.
- Terminal screw can be accessed with modules clipped into frames.
- Frames locate to finished wall level.
- Frames clip together to ease alignment for 6 gang and 8 gang applications.
  20A Switches suitable for SBL circuits to a maximum of 250W SBL
- We also offer a bespoke printing service for your individual requirements. Please contact our Sales Service Centre on 01952 675612 for further details.

| Description                                   | Cat ref. White Insert | Cat ref. Black Insert |
|---|-----------------------|-----------------------|
| 20A 1 Way Double Pole Grid Switches - Printed |                       |                       |
| Printed 'Boiler'                              | WMGSDP2/BOI           | -                     |
| Printed 'Cooker Hood'                         | WMGSDP2/CHD           | WMGSDP2B/CHD          |
| Printed 'Dishwasher'                          | WMGSDP2/DW            | WMGSDP2B/DW           |
| Printed 'Extract Fan'                         | WMGSDP2/EF            | WMGSDP2B/EF           |
| Printed 'Fridge Freezer'                      | WMGSDP2/FF            | WMGSDP2B/FF           |
| Printed 'Freezer'                             | WMGSDP2/FRE           | WMGSDP2B/FRE          |
| Printed 'Fridge'                              | WMGSDP2/FRI           | WMGSDP2B/FRI          |
| Printed 'Hob'                                 | WMGSDP2/HB            | WMGSDP2B/HB           |
| Printed 'Heating'                             | WMGSDP2/HTG           | WMGSDP2B/HTG          |
| Printed 'Microwave'                           | WMGSDP2/MW            | WMGSDP2B/MW           |
| Printed 'Micro Wave'                          | WMGSDP2MW2            | -                     |
| Printed 'Tumble Dryer'                        | WMGSDP2/TD            | WMGSDP2B/TD           |
| Printed 'Waste Disposal'                      | WMGSDP2/WD            | WMGSDP2B/WD           |
| Printed 'Washing Machine'                     | WMGSDP2/WM            | WMGSDP2B/WM           |
| Printed 'Oven'                                | WMGSDP2/OV            | WMGSDP2B/OV           |
| Printed 'Wine Cooler'                         | WMGSDP2/WC            | WMGSDP2B/WC           |
| Printed 'Hot Water'                           | WMGSDP2/HW            | WMGSDP2B/HW           |
| Printed 'Coffee Maker'                        | WMGSDP2/CM            | WMGSDP2B/CM           |
| Printed 'Hot Drawer'                          | WMGSDP2/HD            | WMGSDP2B/HD           |
| Printed 'Fan Boost'                           | WMGSDP2/FB            | WMGSDP2B/FB           |
| Printed 'Outside Light'                       | WMGSDP2/OL            | -                     |
| Printed 'Outside Socket'                      | WMGSDP2/OS            | -                     |
| Printed 'Plinth Heater'                       | WMGSDP2/PH            | -                     |

### 20A 1 Way Double Pole Grid Switches with LED Indicator - Printed

| Printed 'Cooker Hood'     | WMGSDP2N/CHD | WMGSDP2NB/CHD |
|---------------------------|--------------|---------------|
| Printed 'Dishwasher'      | WMGSDP2N/DW  | WMGSDP2NB/DW  |
| Printed 'Extract Fan'     | WMGSDP2N/EF  | WMGSDP2NB/EF  |
| Printed 'Fridge Freezer'  | WMGSDP2N/FF  | WMGSDP2NB/FF  |
| Printed 'Freezer'         | WMGSDP2N/FRE | WMGSDP2NB/FRE |
| Printed 'Fridge'          | WMGSDP2N/FRI | WMGSDP2NB/FRI |
| Printed 'Hob'             | WMGSDP2N/HB  | WMGSDP2NB/HB  |
| Printed 'Heating'         | WMGSDP2N/HTG | WMGSDP2NB/HTG |
| Printed 'Microwave'       | WMGSDP2N/MW  | WMGSDP2NB/MW  |
| Printed 'Tumble Dryer'    | WMGSDP2N/TD  | WMGSDP2NB/TD  |
| Printed 'Waste Disposal'  | WMGSDP2N/WD  | WMGSDP2NB/WD  |
| Printed 'Washing Machine' | WMGSDP2N/WM  | WMGSDP2NB/WM  |
| Printed 'Oven'            | WMGSDP2N/OV  | -             |
| Printed 'Outside Light'   | WMGSDP2N/OL  | -             |
| Printed 'Outside Socket'  | WMGSDP2N/OS  | -             |
| Printed 'Plinth Heater'   | WMGSDP2N/PH  | -             |



### **Blank Plates**

| Single Blank Plate | WMP1 |
|--------------------|------|
| Twin Blank Plate   | WMP2 |



WMP1



WMP2

### **Pattress Boxes**

### Characteristics:

- Complies with BS EN 60670-1.
- Depth quoted is internal depth.Colour and footprint match all Sollysta White Moulded wiring accessories.





WMPB2/20



WMPB2/28

### Accessories

| Description                       | Cat ref.   |
|-----------------------------------|------------|
| Single Spare Pull Cord            | PULLCORD   |
| Pack of 100 Push Fit Screw Covers | SCREWCOVER |
| IDC Tools (bag of 10)             | IDCTOOL    |



PULLCORD



WMDP84NGI



WMPS12WG



WMSS82OG



WMSS82-USBGAC



WMDP84NGI

### **Part M Wiring Accessories**

### **Characteristics:**

- Designed to satisfy Buildings Regulations Approved Document M (referred to as Part M)
   All products comply with their relevant British Standards
   Switches have wide rockers and dark face plates for clear visibility and ease of actuation

Double Pole Switches (20A) with Isolator Function

20A Double Pole Switch Isolation Function & LED Indicator, Grey Plate

- Sockets have outboard rockers to ensure correct switching of appliances and dark face plates for ease of identification of switch position

  - 10AX Switches Suitable for SBL circuits to a maximum of 100 W SBL
- 20A Switches suitable for SBL circuits to a maximum of 250W SBL
- Grid modules can be found on page 23. Euro modules can be found on page 21.
   WMDP84NGI & WMDP50N\* Complies with BS EN 60669-2-4.

| Description  | Cat ref.<br>(Grey Faceplate)                   |
|--|--|
| Wall Switches  |  |
| 10AX 1 Gang 2 Way Wide Rocker  | WMPS12WG                                       |
| 10AX 2 Gang 2 Way Wide Rocker  | WMPS22WG                                       |
| Intermediate Switch  |  |
| Wide Rocker  | WMPS16WG                                       |
| Push Switches  |  |
| Wide Rocker  | WMPS12RWG                                      |
| Wide Rocker Printed 'Fan Boost'  | WMPS12RWG/FB                                   |
| Double Pole Switched Socket Outlets  |  |
| 13A 1 Gang   | WMSS81G  |
| 13A 2 Gang with Outboard Rockers   | WMSS82OG                                       |
| 13A 2 Gang Double Pole Dual Earth & Two USB Ports (Type A+A)   | WMSS82USBG                                     |
| 13A 2 Gang Double Pole Dual Earth & Two USB Ports (Type A+C)   | WMSS82-USBGAC                                  |
| Switched Fused Connection Units  |  |
| 13A with LED Indicator   | WMSSU83NG                                      |
| 13A with LED Indicator Printed 'Extract Hood'  | WMSSU83NG/EH                                   |
|  |  |
| Double Pole Switches   |  |
| 20A 1 Gang with LED Indicator  | WMDP84NG                                       |
| 50A 1 Gang with LED Indicator  | WMDP50NG                                       |
| 50A 1 Gang with LED Indicator Printed 'Cooker'   | WMDP50NG/CK                                    |
| 13A Switched Fused Connection Units (FCU With Flex Outlet)   | WMSSU83FONG                                    |
|  |  |
|  |  |
| Grid Plates  |  |
|  | WMGP1G   |
| 1 Gang Grid Plate  | WMGP1G<br>WMGP2G                               |
| 1 Gang Grid Plate<br>2 Gang Grid Plate   |  |
| 1 Gang Grid Plate<br>2 Gang Grid Plate<br>3 Gang Grid Plate  | WMGP2G   |
| 1 Gang Grid Plate<br>2 Gang Grid Plate<br>3 Gang Grid Plate<br>4 Gang Grid Plate   | WMGP2G<br>WMGP3G                               |
| 1 Gang Grid Plate 2 Gang Grid Plate 3 Gang Grid Plate 4 Gang Grid Plate 6 Gang Grid Plate (2 x 3)  | WMGP2G<br>WMGP3G<br>WMGP4G                     |
| 1 Gang Grid Plate 2 Gang Grid Plate 3 Gang Grid Plate 4 Gang Grid Plate 6 Gang Grid Plate (2 x 3) 8 Gang Grid Plate (2 x 4)  | WMGP2G<br>WMGP3G<br>WMGP4G<br>WMGP6G           |
| 1 Gang Grid Plate 2 Gang Grid Plate 3 Gang Grid Plate 4 Gang Grid Plate 6 Gang Grid Plate (2 x 3) 8 Gang Grid Plate (2 x 4)  Euro Style Accommodation Plates                                 | WMGP2G<br>WMGP3G<br>WMGP4G<br>WMGP6G           |
| Grid Plates  1 Gang Grid Plate 2 Gang Grid Plate 3 Gang Grid Plate 4 Gang Grid Plate 6 Gang Grid Plate (2 x 3) 8 Gang Grid Plate (2 x 4)  Euro Style Accommodation Plates 1 Module 2 Modules | WMGP2G<br>WMGP3G<br>WMGP4G<br>WMGP6G<br>WMGP8G |





### **Specific Equipment Wiring Accessories**

- Characteristics:
   Red rockers aid ease of identification for safe switching of specific equipment
   Red face plates ensure products are easy to locate
   A range of printed options is available for specific functions

| Description  Double Pole Switched Socket Outlets     | Cat ref.<br>(White Faceplate,<br>Red Rocker) | Cat ref.<br>(Red Faceplate,<br>Red Rocker) |
|--|--|--|
| 13A 1 Gang   | WMSS81R                                      | WMSS81RR                                   |
| 13A 2 Gang   | WMSS82R                                      | WMSS82RR                                   |
| 13A 2 Gang with Outboard Rockers                     | WMSS82OR                                     | WMSS82ORR                                  |
| 13A 2 Gang Switched Socket Printed 'Cleaners Socket' | WMSS82R/CS                                   | -  |
| 13A 2 Gang Switched Socket Printed 'UPS Protected'   | WMSS82R/UPS                                  | -  |

| Switched Fused Connection Units                       |          |           |
|---|----------|-----------|
| 13A Fused Connection Unit Switched                    | WMSSU83R | •         |
| 13A Fused Connection Unit Red Face (White Fuse Cover) | WMSU83R  | -         |
| 13A Fused Connection Unit Switched                    | -        | WMSSU83RR |



WMSS82R/CS



WMSS82ORR



WMSSU83RR



WRPS12WPSW WRPS12WPSB

WRPS12WBSW WRPS12WBSB

WRPS22WBSW WRPS22WBSB

WRPS22WPSB

WRPS22WPSW



WRPS12PSB



WRPS22BSW



WRPS12BSW



### **Wall Switches Raised Plate**

### **Characteristics:**

- Unique patented LOOP terminal to allow neutral looping at the switch.
- Complies with BS EN 60669-1:2018, a.c only.

- COnjupies with BS Ein 00009-1,2010, a.c. only.
   'X' rated No need to de-rate for fluorescent loads.
   Capacity of each terminal 2 x 4.0mm² conductors.
   10AX Switches Suitable for SBL circuits to a maximum of 100 W SBL
- For mounting boxes see selection chart on page 58.
- For multi-gang switches, use of a 25mm mounting box will provide increased wiring space.

| Description  | Cat rof White Insert            | Cat ref. Black Insert           |
|--|---------------------------------|---------------------------------|
| •  | Cat ref. Write insert           | Cat rei. Black insert           |
| Raised Plate 10AX 1 Gang 2 Way   |                                 |                                 |
| Polished Steel   | WRPS12PSW                       | WRPS12PSB                       |
| Brushed Steel  | WRPS12BSW                       | WRPS12BSB                       |
|  |                                 |                                 |
| Raised Plate 10AX 2 Gang 2 Way   |                                 |                                 |
|  |                                 |                                 |
| Polished Steel   | WRPS22PSW                       | WRPS22PSB                       |
| Polished Steel Brushed Steel  Raised Plate 10AX 3 Gang 2 Way   | WRPS22PSW<br>WRPS22BSW          | WRPS22PSB<br>WRPS22BSB          |
| Brushed Steel  Raised Plate 10AX 3 Gang 2 Way  | WRPS22BSW                       | WRPS22BSB                       |
| Brushed Steel  Raised Plate 10AX 3 Gang 2 Way  Polished Steel  | WRPS22BSW<br>WRPS32PSW          | WRPS22BSB WRPS32PSB             |
| Brushed Steel  Raised Plate 10AX 3 Gang 2 Way  | WRPS22BSW                       | WRPS22BSB                       |
| Brushed Steel  Raised Plate 10AX 3 Gang 2 Way  Polished Steel  | WRPS22BSW<br>WRPS32PSW          | WRPS22BSB WRPS32PSB             |
| Brushed Steel  Raised Plate 10AX 3 Gang 2 Way  Polished Steel  Brushed Steel                                 | WRPS22BSW<br>WRPS32PSW          | WRPS22BSB WRPS32PSB             |
| Brushed Steel  Raised Plate 10AX 3 Gang 2 Way  Polished Steel  Brushed Steel  Raised Plate 10AX 4 Gang 2 Way | WRPS22BSW  WRPS32PSW  WRPS32BSW | WRPS22BSB  WRPS32PSB  WRPS32BSB |

Raised Plate 10AX 2 Gang 2 Way Wide Rocker

Polished Steel

Brushed Steel

Polished Steel

Brushed Steel

| Raised Plate Intermediate Switch |           |           |
|----------------------------------|-----------|-----------|
| Polished Steel                   | WRPS16PSW | WRPS16PSB |
| Brushed Steel                    | WRPS16BSW | WRPS16BSB |



### **Wall Switches Flat Plate**

### Characteristics:

Description

- Unique patented LOOP terminal to allow neutral looping at the switch.
- Complies with BS EN 60669-1:2018, a.c only.
- 'X' rated No need to de-rate for fluorescent loads.
- Capacity of each terminal 2 x 4.0mm² conductors.
   10AX Switches Suitable for SBL circuits to a maximum of 100 W SBL
- For mounting boxes see selection chart on page 58.
- For multi-gang switches use of a 25mm mounting box will provide increased wiring space. Supplied with M3.5  $\times$  20mm long fixing screws.

| Becompact   |  |   |
|---|--|---|
| Flat Plate 10AX 1 Gang 2 Way  |  |   |
| Polished Steel  | WFPS12PSW                                    | WFPS12PSB                                   |
| Brushed Steel   | WFPS12BSW                                    | WFPS12BSB                                   |
|   |  |   |
| Flat Plate 10AX 2 Gang 2 Way  |  |   |
| Polished Steel  | WFPS22PSW                                    | WFPS22PSB                                   |
| Brushed Steel   | WFPS22BSW                                    | WFPS22BSB                                   |
|   |  |   |
| Flat Plate 10AX 3 Gang 2 Way  |  |   |
| Polished Steel  | WFPS32PSW                                    | WFPS32PSB                                   |
| Brushed Steel   | WFPS32BSW                                    | WFPS32BSB                                   |
| Flat Plate 10AX 4 Gang 2 Way  |  |   |
| Flat Plate 10AX 4 Gang 2 Way  |  |   |
| Polished Steel  | WFPS42PSW<br>WFPS42BSW                       | WFPS42PSB<br>WFPS42BSB                      |
| Polished Steel<br>Brushed Steel   |  |   |
| Polished Steel Brushed Steel Flat Plate 10AX 1 Gang 2 Way Wide Rocker   | WFPS42BSW                                    | WFPS42BSB                                   |
| Polished Steel Brushed Steel  Flat Plate 10AX 1 Gang 2 Way Wide Rocker Polished Steel   |  | WFPS42BSB WFPS12WPSB                        |
| Flat Plate 10AX 4 Gang 2 Way  Polished Steel  Brushed Steel  Flat Plate 10AX 1 Gang 2 Way Wide Rocker  Polished Steel  Brushed Steel  | WFPS42BSW WFPS12WPSW                         | WFPS42BSB WFPS12WPSB                        |
| Polished Steel Brushed Steel  Flat Plate 10AX 1 Gang 2 Way Wide Rocker  Polished Steel  Brushed Steel  Flat Plate 10AX 2 Gang 2 Way Wide Rocker   | WFPS42BSW WFPS12WPSW                         | WFPS12WPSB<br>WFPS12WBSB                    |
| Polished Steel  Brushed Steel  Flat Plate 10AX 1 Gang 2 Way Wide Rocker  Polished Steel  Brushed Steel  Flat Plate 10AX 2 Gang 2 Way Wide Rocker  Polished Steel                          | WFPS42BSW  WFPS12WPSW  WFPS12WBSW            | WFPS12WPSB WFPS12WBSB WFPS22WPSB            |
| Polished Steel  Brushed Steel  Flat Plate 10AX 1 Gang 2 Way Wide Rocker  Polished Steel   | WFPS12WPSW WFPS12WBSW WFPS22WPSW             | WFPS12WPSB WFPS12WBSB WFPS12WBSB            |
| Polished Steel Brushed Steel  Flat Plate 10AX 1 Gang 2 Way Wide Rocker Polished Steel Brushed Steel  Flat Plate 10AX 2 Gang 2 Way Wide Rocker Polished Steel Brushed Steel  Brushed Steel | WFPS12WPSW WFPS12WBSW  WFPS22WPSW WFPS22WBSW | WFPS12WPSB WFPS12WBSB WFPS22WPSB WFPS22WBSB |
| Polished Steel Brushed Steel Flat Plate 10AX 1 Gang 2 Way Wide Rocker Polished Steel Brushed Steel Flat Plate 10AX 2 Gang 2 Way Wide Rocker Polished Steel Brushed Steel                  | WFPS12WPSW WFPS12WBSW WFPS22WPSW             | WFPS12WPSB WFPS12WBSB WFPS12WBSB            |



WFPS22PSW



Cat ref. White Insert Cat ref. Black Insert

WFPS22WBSW



WFPS32PSB








WFDRP1BSKIT



WFDRP1PSKIT



WFDRP4BSKIT

### **Dimmer Plate Kits**

### Characteristics:

- Suitable for most D shaft push and rotary dimmer switch modules
   Maintains Sollysta aesthetic for a wide range of manufacturers switches
   Plate and matching button(s) supplied
   Supplied with M3.5 x 30mm long fixing screws and screw covers.

| Description                    | Cat ref.<br>Flat Plate | Cat ref.<br>Raised Plate |
|--------------------------------|------------------------|--------------------------|
| 1 Gang Dimmer Switch Plate Kit |                        |                          |
| Polished Steel                 | WFDRP1PSKIT            | WRDRP1PSKIT              |
| Brushed Steel                  | WFDRP1BSKIT            | WRDRP1BSKIT              |
| 2 Gang Dimmer Switch Plate Kit |                        |                          |
| Polished Steel                 | WFDRP2PSKIT            | WRDRP2PSKIT              |
| Brushed Steel                  | WFDRP2BSKIT            | WRDRP2BSKIT              |
| 3 Gang Dimmer Switch Plate Kit |                        |                          |
| Polished Steel                 | WFDRP3PSKIT            | WRDRP3PSKIT              |
| Brushed Steel                  | WFDRP3BSKIT            | WRDRP3BSKIT              |
| 4 Gang Dimmer Switch Plate Kit |                        |                          |
| Polished Steel                 | WFDRP4PSKIT            | WRDRP4PSKIT              |
| Brushed Steel                  | WFDRP4BSKIT            | WRDRP4BSKIT              |



### **Isolator Switches Raised Plate**

### Characteristics:

- Complies with BS EN 60669-2-4.
- Complies with BS EN 60669-2-4.
  Rated conditional short circuit current (Inc) 1500A tested with Hager MTN150 6kA B curve MCB.
  All terminals are upward facing with clearly printed terminal markings for ease of installation.
  Capacity of each terminal 2 x 6mm², 1 x 10mm².
  For mounting boxes see selection chart on page 58.
  WR references supplied with M3.5 x 30mm long fixing screws.
  WF references supplied with M3.5 x 20mm long fixing screws.

| Description                                      | Cat ref. White Insert                   | Cat ref. Black Insert |
|--|---|-----------------------|
| Raised Plate 3 Pole Fan Isolator Switch          |   |                       |
| Polished Steel                                   | WRPS3PIPSW                              | WRPS3PIPSB            |
| Brushed Steel                                    | WRPS3PIBSW                              | WRPS3PIBSB            |
|  |   |                       |
| Isolator Switches Flat Plate                     |   |                       |
| Description                                      | Cat ref. White Insert                   | Cat ref. Black Insert |
| Flat Plate 3 Pole Fan Isolator Switch            |   |                       |
| Polished Steel                                   | WFPS3PIPSW                              | WFPS3PIPSB            |
| Brushed Steel                                    | WFPS3PIBSW                              | WFPS3PIBSB            |
|  |   |                       |
| Double Pole Switches (20A) with Isolator Functio | n                                       |                       |
|  |   |                       |
| Description                                      | Cat ref. White Insert                   | Cat ref. Black Inser  |
| Raised Plate                                     |   |                       |
|  | WRDP84NIPSW                             | WRDP84NIPSB           |
| Polished Steel                                   | *************************************** |                       |



WRPS3PIPSW



WFPS3PIBSB



WRDP84NIBSW





WRSS81BSW



WRSS82PSW-USB



WRSS82BSB-USBAC

### **Socket Outlets Raised Plates**

### Characteristics:

- Unique patented three part safety shutter.
- Complies with BS 1363 Part 2, a.c only.
- Double pole switching mechanism on switched sockets.
- Twin socket comes with twin earth as standard.
- All terminals are upward facing with clearly printed terminal markings for ease of installation.
- Capacity of each terminal: 3 x 4mm² conductors, switched & unswitched (for other sized conductors see terminal capacities on page 59).
- For mounting boxes see selection chart on page 58.
- WR references supplied with M3.5 x 30mm long fixing screws.
- WF references supplied with M3.5 x 20mm long fixing screws.
- Sockets with USB connections Warning: To avoid possible damage to the product or spurious insulation readings, please disconnect the product before carrying out insulation resistance testing.
- Sockets with USB connections: USB output: 5V d.c. 3.1A total max.
- All decorative USB sockets come with spacer colour matched to insert and 30mm & 20mm screws.

| Description                                     | Cat ref. White Insert | Cat ref. Black Insert |
|---|-----------------------|-----------------------|
| Raised Plate 1 Gang Double Pole Switched Socket |                       |                       |
| Polished Steel                                  | WRSS81PSW             | WRSS81PSB             |
| Brushed Steel                                   | WRSS81BSW             | WRSS81BSB             |

### Raised Plate 2 Gang Double Pole Switched Socket Dual Earth

| Polished Steel | WRSS82PSW | WRSS82PSB |
|----------------|-----------|-----------|
| Brushed Steel  | WRSS82BSW | WRSS82BSB |

### Raised Plate 5A 1 Gang Unswitched Socket

| Polished Steel | WRS51PSW | WRS51PSB |
|----------------|----------|----------|
| Brushed Steel  | WRS51BSW | WRS51BSB |

### Raised Plate 2 Gang Double Pole Dual Earth Switched Socket & Two USB Ports (Type A+A)

| Polished Steel | WRSS82PSW-USB WRSS82PSB-USB |
|----------------|-----------------------------|
| Brushed Steel  | WRSS82BSW-USB WRSS82BSB-USB |

### Raised Plate 2 Gang Double Pole Dual Earth Switched Socket & Two USB Ports (Type A + C)

| Polished Steel | WRSS82PSW-USBAC | WRSS82PSB-USBAC |
|----------------|-----------------|-----------------|
| Brushed Steel  | WRSS82BSW-USBAC | WRSS82BSB-USBAC |



### **Socket Outlets Flat Plates**

| Description                                   | Cat ref. White Insert | Cat ref. Black Insert |
|---|-----------------------|-----------------------|
| Flat Plate 1 Gang Double Pole Switched Socket |                       |                       |
| Polished Steel                                | WFSS81PSW             | WFSS81PSB             |
| Brushed Steel                                 | WFSS81BSW             | WFSS81BSB             |



WFSS81BSW

### Flat Plate 2 Gang Double Pole Switched Socket Dual Earth

| Polished Steel | WFSS82PSW | WFSS82PSB |
|----------------|-----------|-----------|
| Brushed Steel  | WFSS82BSW | WFSS82BSB |





WFSS82BSB-USBS

### Flat Plate 2 Gang Double Pole Dual Earth Switched Socket & Two USB Ports (Type A+A)

| Polished Steel | WFSS82PSW-USBS | WFSS82PSB-USBS |
|----------------|----------------|----------------|
| Brushed Steel  | WFSS82BSW-USBS | WFSS82BSB-USBS |



Flat Plate 2 Gang Double Pole Dual Earth Switched Socket & Two USB Ports (Type A + C)

| Polished Steel | WFSS82PSW-USBSAC | WFSS82PSB-USBSAC |
|----------------|------------------|------------------|
| Brushed Steel  | WFSS82BSW-USBSAC | WFSS82BSB-USBSAC |

WFSS82PSW-USBSAC

### **Decorative** Cooker Control Units

### **Cooker Control Unit Raised Plate**

### **Characteristics:**

- Complies with BS 4177.
- Switch and socket are double pole with twin earth as standard.
- Main switch is suitable for isolation.
- All terminals are upward facing with clearly printed terminal markings for ease of installation.
- Capacity of terminals 2 x 6.0mm², 1 x 16.0mm².
- For mounting boxes see selection chart on page 58.
- WR references supplied with M3.5  $\times$  30mm long fixing screws.
- WF references supplied with M3.5 x 20mm long fixing screws.

| Description                          | Cat ref. White Insert | Cat ref. Black Insert |
|--------------------------------------|-----------------------|-----------------------|
| Raised Plate 45A Cooker Control Unit |                       |                       |
| Polished Steel                       | WRCC50NPSW            | WRCC50NPSB            |
| Brushed Steel                        | WRCC50NBSW            | WRCC50NBSB            |



WRCC50NPSB



WRCC50NBSW

### **Cooker Control Unit Flat Plate**

| Description                        | Cat ref. White Insert | Cat ref. Black Insert |
|------------------------------------|-----------------------|-----------------------|
| Flat Plate 45A Cooker Control Unit |                       |                       |
| Polished Steel                     | WFCC50NPSW            | WFCC50NPSB            |
| Brushed Steel                      | WFCC50NBSW            | WFCC50NBSB            |



WFCC50NPSW





WRSSU83FOBSW



WRSU83PSB

### **Fused Connection Units Raised Plate**

### **Characteristics:**

- Complies with BS 1363-4.
- Single screw fast fix cable clamp accommodates up to 2.5mm² flexible cord.
- Single screw last its cable clamp accommodates up to 2.5mm² lexible cord.
   All terminals are upward facing with clearly printed terminal markings for ease of installation.
   Capacity of each terminal 2 x 6.0 mm² conductors.
   For mounting boxes see selection chart on page 58.
   WR references supplied with M3.5 x 30mm long fixing screws.

- WF references supplied with M3.5  $\times$  20mm long fixing screws.

Note: For constant 3kW loads not requiring overload protection, consideration should be given to the use of 20A DP switches instead (page 35).

| Description                                    | Cat ref. White Insert | Cat ref. Black Insert |
|--|-----------------------|-----------------------|
| Raised Plate 13A FCU Switched                  |                       |                       |
| Polished Steel                                 | WRSSU83PSW            | WRSSU83PSB            |
| Brushed Steel                                  | WRSSU83BSW            | WRSSU83BSB            |
|  |                       |                       |
| Raised Plate 13A FCU Switched with Flex Outlet |                       |                       |
| Polished Steel                                 | WRSSU83FOPSW          | WRSSU83FOPSB          |
| Brushed Steel                                  | WRSSU83FOBSW          | WRSSU83FOBSB          |
| Raised Plate 13A FCU Unswitched                |                       |                       |
| Polished Steel                                 | WRSU83PSW             | WRSU83PSB             |
| Brushed Steel                                  | WRSU83BSW             | WRSU83BSB             |



WFSU83BSW



WFSSU83FOBSB

### **Fused Connection Units Flat Plate**

| Description                 | Cat ref. White Insert | Cat ref. Black Insert |
|-----------------------------|-----------------------|-----------------------|
| Flat Plate 13A FCU Switched |                       |                       |
| Polished Steel              | WFSSU83PSW            | WFSSU83PSB            |
| Brushed Steel               | WFSSU83BSW            | WFSSU83BSB            |
|                             |                       |                       |

### Flat Plate 13A FCU Switched with Flex Outlet

| Polished Steel | WFSSU83FOPSW | WFSSU83FOPSB |
|----------------|--------------|--------------|
| Brushed Steel  | WFSSU83FOBSW | WFSSU83FOBSB |

### Flat Plate 13A FCU Unswitched

| Polished Steel | WFSU83PSW | WFSU83PSB |
|----------------|-----------|-----------|
| Brushed Steel  | WFSU83BSW | WFSU83BSB |



# Double Pole Switches Raised Plate (20A)

### Characteristics:

- Complies with BS EN 60669-1 a.c. only.
- Single screw fast fix cable clamp accommodates up to 2.5mm² flexible cord.
- Single screw last it cable clarip accommodates up to 2.3mm lexible cord.

   All terminals are upward facing with clearly printed terminal markings for ease of installation.

   Capacity of each terminal 2 x 6.0mm² conductors.

   For mounting boxes see selection chart on page 58.

   WR references supplied with M3.5 x 30mm long fixing screws.

- WF references supplied with M3.5  $\times$  20mm long fixing screws.

| Cat ref. White Insert | Cat ref. Black Insert |
|-----------------------|-----------------------|
|                       |                       |
| WRDP84PSW             | WRDP84PSB             |
| WRDP84BSW             | WRDP84BSB             |
|                       | WRDP84PSW             |

# Raised Plate 20A Double Pole Switch with Flex Outlet

| Polished Steel | WRDP84FOPSW | WRDP84FOPSB |
|----------------|-------------|-------------|
| Brushed Steel  | WRDP84F0BSW | WRDP84FOBSB |



| Polished Steel | WRDP84NPSW | WRDP84NPSB |
|----------------|------------|------------|
| Brushed Steel  | WRDP84NBSW | WRDP84NBSB |



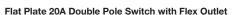
WRDP84BSB



WRDP84PSW

# Double Pole Switches Flat Plate (20A)

| Description                       | Cat ref. White Insert | Cat ref. Black Insert |
|-----------------------------------|-----------------------|-----------------------|
| Flat Plate 20A Double Pole Switch |                       |                       |
| Polished Steel                    | WFDP84PSW             | WFDP84PSB             |
| Brushed Steel                     | WFDP84BSW             | WFDP84BSB             |



| Polished Steel | WFDP84FOPSW | WFDP84FOPSB |
|----------------|-------------|-------------|
| Brushed Steel  | WFDP84FOBSW | WFDP84FOBSB |



| Polished Steel | WFDP84NPSW | WFDP84NPSB |
|----------------|------------|------------|
| Brushed Steel  | WFDP84NBSW | WFDP84NBSB |



WFDP84FOPSW



WFDP84BSW





WRDP50NBSB

# **Double Pole Switches Raised Plate (50A)**

### Characteristics:

- Complies with BS EN 60669-2-4.
- Complies with BS EN 60669-2-4.

   Rated conditional short circuit current (I<sub>nC</sub>) 1500A tested with Hager **MTN150** 6kA B curve MCB.

   All terminals are upward facing with clearly printed terminal markings for ease of installation.

   Capacity of each terminal 2 x 6mm², 1 x 10mm².

   For mounting boxes see selection chart on page 58.

   WR references supplied with M3.5 x 30mm long fixing screws.

- WF references supplied with M3.5  $\times$  20mm long fixing screws.

| Description   | Cat ref. White Insert | Cat ref. Black Insert |
|---|-----------------------|-----------------------|
| Raised Plate 50A Double Pole Switch 1 Gang with LED Indicator |                       |                       |
| Polished Steel  | WRDP50NPSW            | WRDP50NPSB            |
| Brushed Steel   | WRDP50NBSW            | WRDP50NBSB            |



WFDP50NPSW

# Double Pole Switches Flat Plate (50A)

| Description   | Cat ref. White Insert | Cat ref. Black Insert |
|---|-----------------------|-----------------------|
| Flat Plate 50A Double Pole Switch 1 Gang with LED Indicator |                       |                       |
| Polished Steel  | WFDP50NPSW            | WFDP50NPSB            |
| Brushed Steel   | WFDP50NBSW            | WFDP50NBSB            |
|   |                       |                       |



### **Shaver Socket Raised Plate**

### Characteristics:

- Complies with BS EN 61558-2-5.
   Capacity of each terminal 2 x 2.5mm² conductors.
- Designed for use in bath/shower rooms & incorporates a double wound transformer for an earth free supply.
- Designed to use in path shower rooms a mourporates a double wood.

  Designed to supply electric shavers rated 50 VA or less.

  Input 230V a.c. output dual voltage 230V a.c. and 115V a.c. outlets.

  Rating 20VA on either voltage.
- Raining 20WA on elittler voltage.
  Parimary circuit protected by a self resetting thermal overload device.
  Insertion of shaver plug automatically switches on the transformer.
  WR references supplied with M3.5 x 30mm long fixing screws.
  WF references supplied with M3.5 x 20mm long fixing screws.

| - Wi Teleferices supplied with two.o x zonithlong lixing scre | vvo.                  |                       |
|---|-----------------------|-----------------------|
| Description   | Cat ref. White Insert | Cat ref. Black Insert |
| Raised Plate 115/230V Shaver Socket                           |                       |                       |
| Polished Steel  | WRSO100PSW            | WRSO100PSB            |
| Brushed Steel   | WRSO100BSW            | WRSO100BSB            |



WRSO100PSW

### **Shaver Socket Flat Plate**

| Description                       | Cat ref. White Insert | Cat ref. Black Insert |
|-----------------------------------|-----------------------|-----------------------|
| Flat Plate 115/230V Shaver Socket |                       |                       |
| Polished Steel                    | WFSO100PSW            | WFSO100PSB            |
|                                   |                       |                       |



WFSO100PSB





WRBTMBSW

# **Telephone & Data Raised Plate**

### Characteristics:

- BT sockets comply with BS 6312-2.
   Supplied with fitted cable tie.
- Quick connection with insulation displacement terminals.

- Clearly printed terminal marking.

  WR references supplied with M3.5 x 30mm long fixing screws.

  WF references supplied with M3.5 x 20mm long fixing screws.

| Description                                | Cat ref. White Insert | Cat ref. Black Insert |
|--|-----------------------|-----------------------|
| Raised Plate BT Master Telephone Outlet    |                       |                       |
| Polished Steel                             | WRBTMPSW              | WRBTMPSB              |
| Brushed Steel                              | WRBTMBSW              | WRBTMBSB              |
|  |                       |                       |
| Raised Plate BT Secondary Telephone Outlet |                       |                       |
| Polished Steel                             | WRBTSPSW              | WRBTSPSB              |
| Brushed Steel                              | WRBTSBSW              | WRBTSBSB              |
|  |                       |                       |
| Raised Plate RJ45 Socket                   |                       |                       |
| Polished Steel                             | WRRJ45PSW             | WRRJ45PSB             |
| Brushed Steel                              | WRRJ45BSW             | WRRJ45BSB             |



WFBTMBSB



WFBTMPSW

### **Telephone & Data Flat Plate**

| Description                           | Cat ref. White Insert | Cat ref. Black Insert |
|---------------------------------------|-----------------------|-----------------------|
| Flat Plate BT Master Telephone Outlet |                       |                       |
| Polished Steel                        | WFBTMPSW              | WFBTMPSB              |
| Brushed Steel                         | WFBTMBSW              | WFBTMBSB              |
|                                       |                       |                       |

# Flat Plate BT Secondary Telephone Outlet

| Polished Steel | WFBTSPSW | WFBTSPSB |
|----------------|----------|----------|
| Brushed Steel  | WFBTSBSW | WFBTSBSB |

### Flat Plate RJ45 Socket

| Polished Steel | WFRJ45PSW | WFRJ45PSB |
|----------------|-----------|-----------|
| Brushed Steel  | WFRJ45BSW | WFRJ45BSB |



### **TV & Satellite Raised Plate**

### Characteristics:

- TV outlets comply with BS 3041. Satellite outlets comply with BS EN 50083-2.
- Fully screened.

Description

- DAB compatible.
- WR references supplied with M3.5 x 30mm long fixing screws. WF references supplied with M3.5 x 20mm long fixing screws.

Raised Plate Single F Type Satellite Outlet Screened

| Polished Steel   | WRSATPSW   | WRSATPSB           |
|--|--|--------------------|
| Brushed Steel  | WRSATBSW   | WRSATBSB           |
|  |  |                    |
| Raised Plate Single CO-AX TV Outlet Female   |  |                    |
| Polished Steel   | WRTVFPSW   | WRTVFPSB           |
|  |  |                    |
| Raised Plate Triplexer TV, FM/DAB & Satellite C  |  | WRTVFBSB           |
| Raised Plate Triplexer TV, FM/DAB & Satellite C  |  | WRTXPSB            |
| Raised Plate Triplexer TV, FM/DAB & Satellite C  | Outlet   |                    |
| Raised Plate Triplexer TV, FM/DAB & Satellite C<br>Polished Steel<br>Brushed Steel   | Outlet  WRTXPSW  WRTXBSW                         | WRTXPSB            |
| Raised Plate Triplexer TV, FM/DAB & Satellite C Polished Steel Brushed Steel Raised Plate Quadplexer TV, FM/DAB, Satellite                                 | Outlet  WRTXPSW  WRTXBSW  1 & Satellite 2 Outlet | WRTXPSB<br>WRTXBSB |
| Brushed Steel  Raised Plate Triplexer TV, FM/DAB & Satellite C Polished Steel  Brushed Steel  Raised Plate Quadplexer TV, FM/DAB, Satellite Polished Steel | Outlet  WRTXPSW  WRTXBSW                         | WRTXPSB            |



Cat ref. White Insert Cat ref. Black Insert

WRSATBSW



WRSATPSW



WRTXBSB

# TV & Satellite Flat Plate

Polished Steel

Brushed Steel

| Flat Plate Single F Type Satellite Outlet Screened  |          |          |
|---|----------|----------|
| Flat Flate Siligle F Type Satellite Outlet Screened |          |          |
| Polished Steel                                      | WFSATPSW | WFSATPSB |
| Brushed Steel                                       | WFSATBSW | WFSATBSB |

WFTVFPSW

WFTVFBSW

WFTVFPSB

WFTVFBSB



WFTVFBSW

| Flat Plate Triplexer T | V, FM/DAB 8 | & Satellite Outlet |
|------------------------|-------------|--------------------|

Flat Plate Single CO-AX TV Outlet Female

| Polished Steel | WFTXPSW | WFTXPSB |
|----------------|---------|---------|
| Brushed Steel  | WFTXBSW | WFTXBSB |



WFDXBSW

Flat Plate Quadplexer TV, FM/DAB, Satellite 1 & Satellite 2 Outlet

|                | - | - | - |  |  |         |        |   |
|----------------|---|---|---|--|--|---------|--------|---|
| Polished Steel |   |   |   |  |  | WFQXPSW | WFQXPS | В |
| Brushed Steel  |   |   |   |  |  | WFQXBSW | WFQXBS | В |





WRP1EUPSB



WRP2EUPSW



WFP1EUBSB



WFP4EUPSW



WFTVLPPSW



WFTVBOX47



WFTVLPHBSB

# **Euro Frontplates Raised Plate**

### **Characteristics:**

- Carrier plates facilitate installation of industry standard modules.
- Easy to configure for all applications.
- Quick release of modules for maintenance.
- WR references supplied with M3.5 x 30mm long fixing screws. WF references supplied with M3.5 x 20mm long fixing screws.

| Description           | Cat ref. White Insert Cat ref. Black Insert |
|-----------------------|---|
| Raised Plate 1 Module |   |
| Polished Steel        | WRP1EUPSW WRP1EUPSB                         |
| Brushed Steel         | WRP1EUBSW WRP1EUBSB                         |
|                       |   |

### Raised Plate 2 Modules

| Polished Steel | WRP2EUPSW | WRP2EUPSB |
|----------------|-----------|-----------|
| Brushed Steel  | WRP2EUBSW | WRP2EUBSB |

### **Raised Plate 4 Modules**

| Polished Steel | WRP4EUPSW | WRP4EUPSB |
|----------------|-----------|-----------|
| Brushed Steel  | WRP4EUBSW | WRP4EUBSB |

### **Euro Frontplates Flat Plate**

| Description         | Cat ref. White Insert | Cat ref. Black Insert |
|---------------------|-----------------------|-----------------------|
| Flat Plate 1 Module |                       |                       |
| Polished Steel      | WFP1EUPSW             | WFP1EUPSB             |
| Brushed Steel       | WFP1EUBSW             | WFP1EUBSB             |

### Flat Plate 2 Modules

| Polished Steel | WFP2EUPSW | WFP2EUPSB |
|----------------|-----------|-----------|
| Brushed Steel  | WFP2EUBSW | WFP2EUBSB |

### Flat Plate 4 Modules

| Polished Steel | WFP4EUPSW | WFP4EUPSB |
|----------------|-----------|-----------|
| Brushed Steel  | WFP4EUBSW | WFP4EUBSB |

# **Euro Lounge Plates**

| Description                                  | Cat ref. White Insert Cat ref. Black Insert |
|--|---|
| Flat Plate Lounge Plate for TV, Power & Data |   |
| Polished Steel                               | WFTVLPPSW WFTVLPPSB                         |
| Brushed Steel                                | WFTVLPBSW WFTVLPBSB                         |
| White Metal                                  | WFTVLPWW                                    |

# Raised Plate Lounge Plate for TV, Power & Data

| White Metal                     | WRTVLPWW              |
|---------------------------------|-----------------------|
| Brushed Steel (2G with USB A+C) | WRTVLPHBSW WRTVLPHBSB |

### Flat Plate 4 Modules

| Steel (37mm deep)                  | WFTVBOX    |
|------------------------------------|------------|
| Steel (37mm deep)                  | WFTVBOX47  |
| Steel Half Height (for WRTVLPH***) | WFTVBOX47H |



# **Euro Style Modules**

| Description  | Mod Width | Cat ref. (White) | Cat ref. (Black) |
|--|-----------|------------------|------------------|
| BT Telephone Master Euromodule                           | 1         | WMMBTM           | WMMBTMB          |
| BT Telephone Secondary Euromodule                        | 1         | WMMBTS           | WMMBTSB          |
| RJ11 - Modem Euromodule                                  | 1         | WMMRJ11          | WMMRJ11B         |
| RJ45 - Cat 6 UTP Euromodule                              | 1         | WMMRJ45          | WMMRJ45B         |
| Phono Plugs - Red/Black - Gold Plated Euromodule         | 1         | WMMPP            | -                |
| Speaker Terminal Posts - Gold Plated Euromodule          | 1         | WMMSP            | -                |
| Single IEC Female Non Isolated Euromodule                | 1         | WMMTVF           | WMMTVFB          |
| Single IEC Male Non Isolated Euromodule                  | 1         | WMMTVM           | WMMTVMB          |
| Single Satellite F Connector Euromodule                  | 1         | WMMSAT           | WMMSATB          |
| Single Blank Euromodule                                  | 1         | WMMB             | WMMBB            |
| PIR Occupancy Sensor Euromodule 5m                       | 1         | WMMPIR05X        | -                |
| PIR Occupancy Sensor Euromodule 10m                      | 1         | WMMPIR10X        | -                |
| HDMI Module  | 2         | WMMHDMI          | WMMHDMIB         |
| Triplexer - TV, Satellite & FM Radio Euromodule          | 2         | WMMTX            | WMMTXB           |
| Quadplexer - TV, Satellite, FM Radio & Return Euromodule | 2         | WMMQX            | WMMQXB           |



WMMBTM WMMSAT



WMMQXB




WRGP12PS

WRGP12BS



WFGP1PS



WRGP12BS

# **Grid Plates Raised Plate**

Raised Plate 12 Gang (4 x 3) Grid Plate

Polished Steel
Brushed Steel

| Description   | Cat ref.                  |
|---|---------------------------|
| Raised Plate 1 Gang Grid Plate  |                           |
| Polished Steel  | WRGP1PS                   |
| Brushed Steel   | WRGP1BS                   |
| Raised Plate 2 Gang Grid Plate  |                           |
| Polished Steel  | WRGP2PS                   |
| Brushed Steel   | WRGP2BS                   |
| Raised Plate 3 Gang Grid Plate  |                           |
|   |                           |
|   | WRGP3PS                   |
| Polished Steel  | WRGP3PS<br>WRGP3BS        |
| Polished Steel  Brushed Steel  Raised Plate 4 Gang Grid Plate  Polished Steel   |                           |
| Polished Steel Brushed Steel  Raised Plate 4 Gang Grid Plate  | WRGP3BS                   |
| Polished Steel Brushed Steel  Raised Plate 4 Gang Grid Plate  Polished Steel  Brushed Steel  Brushed Steel  Raised Plate 6 Gang (3 x 2) Grid Plate                                | WRGP3BS  WRGP4PS          |
| Polished Steel Brushed Steel  Raised Plate 4 Gang Grid Plate  Polished Steel  Brushed Steel  Brushed Steel  Raised Plate 6 Gang (3 x 2) Grid Plate                                | WRGP3BS  WRGP4PS          |
| Polished Steel Brushed Steel  Raised Plate 4 Gang Grid Plate Polished Steel   | WRGP3BS  WRGP4PS  WRGP4BS |
| Polished Steel Brushed Steel  Raised Plate 4 Gang Grid Plate  Polished Steel  Brushed Steel  Raised Plate 6 Gang (3 x 2) Grid Plate  Polished Steel  Brushed Steel  Brushed Steel | WRGP4PS WRGP4BS WRGP6PS   |
| Polished Steel Brushed Steel  Raised Plate 4 Gang Grid Plate Polished Steel  Brushed Steel  Raised Plate 6 Gang (3 x 2) Grid Plate Polished Steel                                 | WRGP4PS WRGP4BS WRGP6PS   |



# **Grid Plates Flat Plate**

| Description                  | Cat ref. |
|------------------------------|----------|
| Flat Plate 1 Gang Grid Plate |          |
| Polished Steel               | WFGP1PS  |
| Brushed Steel                | WFGP1BS  |



WFGP1PS

WFGP3PS

WFGP3BS

Cat ref.

WMGF1

WMGF2

WMGF34

| Flat Plate 2 Gang Grid Plate |         |
|------------------------------|---------|
| Polished Steel               | WFGP2PS |
| Brushed Steel                | WFGP2BS |
|                              |         |



Flat Plate 4 Gang Grid Plate

Flat Plate 3 Gang Grid Plate

Polished Steel

Brushed Steel

| Polished Steel | WFGP4PS |
|----------------|---------|
| Brushed Steel  | WFGP4BS |

WFGP2BS

Flat Plate 6 Gang (3 x 2) Grid Plate

| Polished Steel | WFGP6PS |
|----------------|---------|
| Brushed Steel  | WFGP6BS |

Flat Plate 8 Gang (4 x 2) Grid Plate

| Polished Steel | WFGP8PS |
|----------------|---------|
| Brushed Steel  | WFGP8BS |

Flat Plate 12 Gang (4 x 3) Grid Plate

**Grid Frames** 

Description

1 Gang Frame

2 Gang Frame

3/4 Gang Frame

| Polished Steel | WFGP12PS |
|----------------|----------|
| Brushed Steel  | WFGP12BS |

Frames for White Moulded and Decorative Raised Plate ranges

| Frames for Decorative Flat Plate ranges |        |
|---|--------|
| 1 Gang Frame                            | WFGF1  |
| 2 Gang Frame                            | WFGF2  |
| 3/4 Gang Frame                          | WFGF34 |











WMGSDP2/CHD



WMGSDP2/EF

# **Grid Switches - White Moulded Finish**

### **Characteristics:**

- Complies with BS EN 60669-1:2018 switches, BS 5733 fuse carrier.
- Shallowest switch modules which clip in from the front for ease of installation and maintenance.
- Terminal screw can be accessed with modules clipped into frames.
- Frames locate to finished wall level.

- Frames clip together to ease alignment for 6 gang and 8 gang applications.

   20A Switches suitable for SBL circuits to a maximum of 250W SBL

   We also offer a bespoke printing service for your individual requirements. Please contact our Sales Service Centre on 01952 675612 for further details.

| Description  | Cat ref. White Insert | Cat ref. Black Insert |
|--|-----------------------|-----------------------|
| Grid Switches  |                       |                       |
| Blank Module   | WMGB1                 | -                     |
| 20AX 2 Way Single Pole Switch                                | WMGS12                | -                     |
| 20A Intermediate Switch                                      | WMGS16                | -                     |
| 20A 2 Way Retractive Switch                                  | WMGS22R               | -                     |
| 20A 1 Way Double Pole Switch                                 | WMGSDP2               | -                     |
| 20A 1 Way Double Pole Switch with LED Indicator              | WMGSDP2N              | -                     |
| 20A Double Pole Key Switch                                   | WMGKS                 | -                     |
| 20A Double Pole Key Switch Printed 'Emergency Lighting Test' | WMGKS/EL              | -                     |
| 13A Fuse Carrier   | WMGFU13               | -                     |
| Dimmer Slave Switch  | WMGSD1S               | WMGSD1SB              |
| Dimmer Switch Leading Edge                                   | WMGSD1L               | WMGSD1LB              |
| Dimmer Switch Trailing Edge                                  | WMGSD1T               | WMGSD1TB              |
| Red Indicator  | WMINDRED              | WMINDREDB             |
| 2 Way & Centre Off Latching Switch                           | WMGS13L               | WMGS13LB              |
| 2 Way & Centre Off Latching Switch Red Rocker                | WMGS13LR              | -                     |
| 2 Way & Centre Off Retractive Switch                         | WMGS13R               | WMGS13RB              |
| 2 Way & Centre Off Retractive Switch Red Rocker              | WMGS13RR              | -                     |
| 13A Fused Connection Unit Unswitched with LED                | WMGSU83N              | -                     |

### 20A 1 Way Double Pole Grid Switches - Printed

| Printed 'Boiler'          | WMGSDP2/BOI | -            |
|---------------------------|-------------|--------------|
| Printed 'Cooker Hood'     | WMGSDP2/CHD | WMGSDP2B/CHD |
| Printed 'Dishwasher'      | WMGSDP2/DW  | WMGSDP2B/DW  |
| Printed 'Extract Fan'     | WMGSDP2/EF  | WMGSDP2B/EF  |
| Printed 'Fridge Freezer'  | WMGSDP2/FF  | WMGSDP2B/FF  |
| Printed 'Freezer'         | WMGSDP2/FRE | WMGSDP2B/FRE |
| Printed 'Fridge'          | WMGSDP2/FRI | WMGSDP2B/FRI |
| Printed 'Hob'             | WMGSDP2/HB  | WMGSDP2B/HB  |
| Printed 'Heating'         | WMGSDP2/HTG | WMGSDP2B/HTG |
| Printed 'Microwave'       | WMGSDP2/MW  | WMGSDP2B/MW  |
| Printed 'Micro Wave'      | WMGSDP2MW2  | -            |
| Printed 'Tumble Dryer'    | WMGSDP2/TD  | WMGSDP2B/TD  |
| Printed 'Waste Disposal'  | WMGSDP2/WD  | WMGSDP2B/WD  |
| Printed 'Washing Machine' | WMGSDP2/WM  | WMGSDP2B/WM  |
| Printed 'Oven'            | WMGSDP2/OV  | WMGSDP2B/OV  |
| Printed 'Wine Cooler'     | WMGSDP2/WC  | WMGSDP2B/WC  |
| Printed 'Hot Water'       | WMGSDP2/HW  | WMGSDP2B/HW  |
| Printed 'Coffee Maker'    | WMGSDP2/CM  | WMGSDP2B/CM  |
| Printed 'Hot Drawer'      | WMGSDP2/HD  | WMGSDP2B/HD  |
| Printed 'Fan Boost'       | WMGSDP2/FB  | WMGSDP2B/FB  |
| Printed 'Outside Light'   | WMGSDP2/OL  | -            |
| Printed 'Outside Socket'  | WMGSDP2/OS  | -            |
| Printed 'Plinth Heater'   | WMGSDP2/PH  | -            |



### **Grid Switches - Printed**

- Complies with BS EN 606691-1 switches, BS 5733 fuse carrier.
   Shallowest switch modules which clip in from the front for ease of installation and maintenance.
- Terminal screw can be accessed with modules clipped into frames.

- Frames locate to finished wall level.
   Frames clip together to ease alignment for 6 gang and 8 gang applications.
   We also offer a bespoke printing service for your individual requirements. Please contact our Sales Service Centre on 01952 675612 for further details.

| Description  | Cat ref. White Insert | Cat ref. Black Insert |
|--|-----------------------|-----------------------|
| 20A 1 Way Double Pole Grid Switches with LED Indicator - Printed |                       |                       |
| Printed 'Cooker Hood'  | WMGSDP2N/CHD          | WMGSDP2NB/CHD         |
| Printed 'Dishwasher'   | WMGSDP2N/DW           | WMGSDP2NB/DW          |
| Printed 'Extract Fan'  | WMGSDP2N/EF           | WMGSDP2NB/EF          |
| Printed 'Fridge Freezer'   | WMGSDP2N/FF           | WMGSDP2NB/FF          |
| Printed 'Freezer'  | WMGSDP2N/FRE          | WMGSDP2NB/FRE         |
| Printed 'Fridge'   | WMGSDP2N/FRI          | WMGSDP2NB/FRI         |
| Printed 'Hob'  | WMGSDP2N/HB           | WMGSDP2NB/HB          |
| Printed 'Heating'  | WMGSDP2N/HTG          | WMGSDP2NB/HTG         |
| Printed 'Microwave'  | WMGSDP2N/MW           | WMGSDP2NB/MW          |
| Printed 'Tumble Dryer'   | WMGSDP2N/TD           | WMGSDP2NB/TD          |
| Printed 'Waste Disposal'   | WMGSDP2N/WD           | WMGSDP2NB/WD          |
| Printed 'Washing Machine'  | WMGSDP2N/WM           | WMGSDP2NB/WM          |
| Printed 'Oven'   | WMGSDP2N/OV           | -                     |
| Printed 'Outside Light'  | WMGSDP2N/OL           | -                     |
| Printed 'Outside Socket'   | WMGSDP2N/OS           | -                     |
| Printed 'Plinth Heater'  | WMGSDP2N/PH           | -                     |



WMGSDP2N/CHD



WMGSDP2N/DW



WMGSDP2N/EF



WMGSDP2N/FF





WMGB1BSW



WMGS12PSB



WMGB1BSB



WMGB1BSW

# **Grid Switches - Decorative Finish**

### **Characteristics:**

Blank Module Polished Steel

Brushed Steel

- Complies with BS EN 60669-1:2018 switches, BS 5733 fuse carrier.
- Shallowest switch modules for ease of installation.
- Modules clip from the front for ease of installation and maintenance.

- Terminal screw can be accessed with modules clipped into frames.
   Frames locate to finished wall level.
   Frames clip to ease alignment for 6 gang and 8 gang applications.
- 20A Switches suitable for SBL circuits to a maximum of 250W SBL

| Description  | 0-4                      | Cat ref. Black Insert |
|--|--------------------------|-----------------------|
| Description  20AX 2 Way Single Pole Switch   | Cat ret. White Insert    | Cat ret. Black Insert |
| Polished Steel   | WMGS12PSW                | WMGS12PSB             |
|  |                          |                       |
| Brushed Steel  | WMGS12BSW                | WMGS12BSB             |
|  |                          |                       |
| 20A Intermediate Switch  |                          |                       |
| Polished Steel   | WMGS16PSW                | WMGS16PSB             |
| Brushed Steel  | WMGS16BSW                | WMGS16BSB             |
|  |                          |                       |
|  |                          |                       |
|  |                          |                       |
| 20A 2 Way Retractive Switch  |                          |                       |
| 20A 2 Way Retractive Switch Polished Steel   | WMGS22RPSW               | WMGS22RPSB            |
|  | WMGS22RPSW<br>WMGS22RBSW |                       |
| Polished Steel   |                          |                       |
| Polished Steel   |                          |                       |
| Polished Steel<br>Brushed Steel  |                          |                       |
| Polished Steel   | WMGS22RBSW               |                       |
| Polished Steel Brushed Steel  20A 1 Way Double Pole Switch Polished Steel                  | WMGS22RBSW WMGSDP2PSW    | WMGS22RBSB            |
| Polished Steel Brushed Steel  20A 1 Way Double Pole Switch Polished Steel                  | WMGS22RBSW WMGSDP2PSW    | WMGS22RBSB            |
| Polished Steel Brushed Steel  20A 1 Way Double Pole Switch Polished Steel                  | WMGS22RBSW WMGSDP2PSW    | WMGS22RBSB            |
| Polished Steel Brushed Steel  20A 1 Way Double Pole Switch                                 | WMGS22RBSW WMGSDP2PSW    | WMGS22RBSB            |
| Polished Steel  Brushed Steel  20A 1 Way Double Pole Switch  Polished Steel  Brushed Steel | WMGS22RBSW WMGSDP2PSW    | WMGS22RBSB            |

WMGB1PSW

WMGB1BSW

WMGB1PSB

WMGB1BSB



# **Blank Plates Raised Plate**

### Characteristics:

- WR references supplied with M3.5 x 30mm long fixing screws. WF references supplied with M3.5 x 20mm long fixing screws.





WRP2PS

### Raised Plate Twin Blank Plate

| Polished Steel | WRP2PS |
|----------------|--------|
| Brushed Steel  | WRP2BS |

# **Blank Plates Flat Plate**

| Description                   | Cat ref. |
|-------------------------------|----------|
| Flat Plate Switch Blank Plate |          |
| Polished Steel                | WFP1PS   |
| Brushed Steel                 | WFP1BS   |



### Flat Plate Twin Blank Plate

| Polished Steel | WFP2PS |
|----------------|--------|
| Brushed Steel  | WFP2BS |

WFP1BS





WPPS12W





# Metalclad Wall Switches (10A)

### **Characteristics:**

- Unique patented LOOP terminal to allow neutral looping at the switch.
- Complies with BS EN 60669-1:2018, a.c only.
- 'X' rated No need to de-rate for fluorescent loads.
- Capacity of each terminal 2 x 4.0mm² conductors.
   10A Switches suitable for SBL circuits to a maximum of 100W SBL.

| Description                   | Cat ref. Plate Only | Cat ref. With Backbox<br>Without Knockouts | Cat ref. With Backbox<br>With Knockouts |
|-------------------------------|---------------------|--|---|
| Wall Switches White           | out for Flate only  | THE TOTAL THE CONTROL                      | THE THEOREM                             |
| 10AX 1 Gang 2 Way Wall Switch | WPPS12W             | -  | -                                       |
| 10AX 2 Gang 2 Way Wall Switch | WPPS22W             | -  | -                                       |
| 10AX 3 Gang 2 Way Wall Switch | WPPS32W             | -  | -                                       |
| 10AX Push Switch              | WPPS12RW            | -  | -                                       |
| Wall Switches Grey            |                     |  |   |
| 10AX 1 Gang 2 Way Wall Switch | WPPS12              | WPPS12B                                    | WPPS12BKO                               |
| 10AX 2 Gang 2 Way Wall Switch | WPPS22              | WPPS22B                                    | WPPS22BKO                               |
| 10AX 3 Gang 2 Way Wall Switch | WPPS32              | WPPS32B                                    | WPPS32BKO                               |
| 10AX Push Switch              | WPPS12R             | WPPS12RB                                   | WPPS12RBKO                              |



WPDP84FO

# Metalclad Wall Switches (20A)

### Characteristics:

- Unique patented LOOP terminal to allow neutral looping at the switch.
- Complies with BS EN 60669-1, a.c only.
- Capacity of each terminal 2  $\times$  6.0mm² conductors.
- Single screw fast fix cable clamp accommodates up to 2.5mm² flexible cord.

| Description   | Cat ref. Plate Only | Cat ref. With Backbox Without Knockouts | Cat ref. With Backbox With Knockouts |
|---|---------------------|---|--------------------------------------|
| Wall Switches White                                     |                     |   |                                      |
| 20A Double Pole Switch with Flex Outlet                 | WPDP84FOW           | -                                       | -                                    |
| 20A Double Pole Switch with LED Indicator & Flex Outlet | WPDP84FONW          | -                                       | -                                    |
| Wall Switches Grey                                      |                     |   |                                      |
| 20A Double Pole Switch with Flex Outlet                 | WPDP84FO            | WPDP84FOB                               | WPDP84F0BK0                          |
| 20A Double Pole Switch with LED Indicator & Flex Outlet | WPDP84FON           | WPDP84FONB                              | WPDP84FONRKO                         |



WPDP50N

# Metalclad Wall Switches (50A)

- Unique patented LOOP terminal to allow neutral looping at the switch.
- Complies with BS EN 60669-2-4.
- Capacity of each terminal 2 x 6.0mm² conductors.

| Description                                      | Cat ref. Plate Only | Cat ref. With Backbox<br>Without Knockouts | Cat ref. With Backbox<br>With Knockouts |
|--|---------------------|--|---|
| Wall Switches White                              |                     |  |   |
| 50A Double Pole Switch 1 Gang with LED Indicator | WPDP50NW            | -  | -                                       |
| Wall Switches Grey                               |                     |  |   |
| 50A Double Pole Switch 1 Gang with LED Indicator | WPDP50N             | WPDP50NB                                   | WPDP50NBKO                              |



### **Metalclad Socket Outlets**

### **Characteristics:**

- Unique patented three part safety shutter.
- Complies with BS 1363-2, a.c only.
- Double pole switching mechanism on switched sockets.
- Twin socket comes with twin earth as standard.
- Terminal screws grouped in-line and upward facing for ease of installation with clear printed and engraved terminal markings.
- Capacity of each terminal: 5 x 2.5mm² conductors switched; 4 x 2.5mm² unswitched (for other sized conductors see terminal capacities on page 59).
- Sockets with USB Warning: To avoid possible damage to the product or spurious insution readings, please disconnect the
  product before carrying out insulation resistance testing.
- Sockets with USB USB output: 5V d.c. 3.1A total max.



WPSS81W

| Description  | Cat ref. Plate Only | Without Knockouts | With Knockouts |
|--|---------------------|-------------------|----------------|
| Switched Socket Outlets White                                    |                     |                   |                |
| 1 Gang Double Pole Switched Socket                               | WPSS81W             | -                 | -              |
| 1 Gang Double Pole Switched Socket with LED Indicator            | WPSS81NW            | -                 | -              |
| 2 Gang Double Pole Switched Socket                               | WPSS82W             | -                 | -              |
| 2 Gang Double Pole Switched Socket with LED Indicator            | WPSS82NW            | -                 | -              |
| 2 Gang Double Pole Switched Socket Outboard Rockers              | WPSS82OW            | -                 | -              |
| 2 Gang Double Pole Switched Socket with Two USB Ports (Type A+A) | WPSS82W-USB         | -                 | -              |
| 2 Gang Double Pole Switched Socket with Two USB Ports (Type A+C) | WPSS82W-USBA        | С                 |                |



WPSS81

| Switched Socke | Outlets Grey |
|----------------|--------------|
|----------------|--------------|

| · · · · · · · · · · · · · · · · · · ·                            |              |               |                 |
|--|--------------|---------------|-----------------|
| 1 Gang Double Pole Switched Socket                               | WPSS81       | WPSS81B       | WPSS81BKO       |
| 1 Gang Double Pole Switched Socket with LED Indicator            | WPSS81N      | WPSS81NB      | WPSS81NBKO      |
| 2 Gang Double Pole Switched Socket                               | WPSS82       | WPSS82B       | WPSS82BKO       |
| 2 Gang Double Pole Switched Socket with LED Indicator            | WPSS82N      | WPSS82NB      | WPSS82NBKO      |
| 2 Gang Double Pole Switched Socket Outboard Rockers              | WPSS82O      | WPSS82OB      | WPSS82OBKO      |
| 2 Gang Double Pole Switched Socket with Two USB Ports (Type A+A) | WPSS82-USB   | WPSS82B-USB   | WPSS82BKO-USB   |
| 2 Gang Double Pole Switched Socket with Two USB Ports (Type A+C) | WPSS82-USBAC | WPSS82B-USBAC | WPSS82BKO-USBAC |
|  |              |               |                 |



WPSS82W-USB

# **Metalclad Fuse Connection Units**

### Characteristics:

- Complies with BS 1363-4.
- All terminals are upward facing with clearly printed terminal markings for ease of installation.
- Capacity of each terminal 2 x 6.0 mm² conductors.



WPSSU83FOW

Note: For constant 3kW loads not requiring overload protection, consideration should be given to the use of 20A DP switches instead (page 48).

| Description                                       | Cat ref. Plate Only | Cat ref. With Backbox Without Knockouts | Cat ref. With Backbox<br>With Knockouts |
|---|---------------------|---|---|
| <b>Fuse Connection Units White</b>                |                     |   |   |
| 13A FCU Unswitched with Flex Outlet               | WPSU83FOW           | -                                       | -                                       |
| 13A FCU Switched with Flex Outlet                 | WPSSU83FOW          | -                                       | -                                       |
| 13A FCU Switched with LED Indicator & Flex Outlet | WPSSU83FONW         | -                                       | -                                       |



WPSSU83FON

### **Fuse Connection Units Grey**

| 13A FCU Unswitched with Flex Outlet               | WPSU83FO   | WPSU83FOB   | WPSU83FOBKO   |
|---|------------|-------------|---------------|
| 13A FCU Switched with Flex Outlet                 | WPSSU83FO  | WPSSU83FOB  | WPSSU83FOBKO  |
| 13A FCU Switched with LED Indicator & Flex Outlet | WPSSU83FON | WPSSU83FONB | WPSSU83FONBKO |





WPGP1W



WPGP1

# Metalclad Grid Plates

### **Characteristics:**

- For Grid Switches, please see page 44.

| Description       | Cat ref. Plate Only | Cat ref. With Backbox<br>Without Knockouts | Cat ref. With Backbox<br>With Knockouts |
|-------------------|---------------------|--|---|
| Grid Plates White |                     |  |   |
| Grid plate 1 Gang | WPGP1W              | -  | -                                       |
| Grid plate 2 Gang | WPGP2W              | -  | -                                       |
| Grid plate 3 Gang | WPGP3W              | -  | -                                       |
| Grid plate 4 Gang | WPGP4W              | -  | -                                       |
| Grid plate 6 Gang | WPGP6W              | -  | -                                       |
| Grid plate 8 Gang | WPGP8W              | -  | -                                       |
| Grid Plates Grey  |                     |  |   |
| Grid plate 1 Gang | WPGP1               | WPGP1B                                     | WPGP1BKO                                |
| Grid plate 2 Gang | WPGP2               | WPGP2B                                     | WPGP2BKO                                |
| Grid plate 3 Gang | WPGP3               | WPGP3B                                     | WPGP3BKO                                |
| Grid plate 4 Gang | WPGP4               | WPGP4B                                     | WPGP4BKO                                |
| Grid plate 6 Gang | WPGP6               | WPGP6B                                     | WPGP6BKO                                |
| Grid plate 8 Gang | WPGP8               | WPGP8B                                     | WPGP8BKO                                |



| Description  | Cat ref. |
|--|----------|
| Frames for White Moulded, Decorative & Metalclad Raised Plate ranges |          |
| 1 Gang Frame   | WMGF1    |
| 2 Gang Frame   | WMGF2    |
| 3/4 Gang Frame   | WMGF34   |



WMGKS



WMGB1



WMINDRED

# **Grid Switches - White Moulded Finish**

# Characteristics:

**Grid Frames** 

- Complies with BS EN 60669-1:2018 switches, BS 5733 fuse carrier.
- Shallowest switch modules which clip in from the front for ease of installation and maintenance.
- Terminal screw can be accessed with modules clipped into frames.
- Frames locate to finished wall level.
- Suitable for SBL circuits to a maximum of 250 W SBL
- Frames clip together to ease alignment for 6 gang and 8 gang applications.
- We also offer a bespoke printing service for your individual requirements. Please contact our Sales Service Centre on 01952 675612 for further details.

| Description  | Cat ref. White Insert | Cat ref. Black Insert |
|--|-----------------------|-----------------------|
| Grid Switches  |                       |                       |
| Blank Module   | WMGB1                 | -                     |
| 20AX 2 Way Single Pole Switch                                | WMGS12                | -                     |
| 20A Intermediate Switch                                      | WMGS16                | -                     |
| 20A 2 Way Retractive Switch                                  | WMGS22R               | -                     |
| 20A 1 Way Double Pole Switch                                 | WMGSDP2               | -                     |
| 20A 1 Way Double Pole Switch with LED Indicator              | WMGSDP2N              | -                     |
| 20A Double Pole Key Switch                                   | WMGKS                 | -                     |
| 20A Double Pole Key Switch Printed 'Emergency Lighting Test' | WMGKS/EL              | -                     |
| 13A Fuse Carrier   | WMGFU13               | -                     |
| Dimmer Slave Switch  | WMGSD1S               | WMGSD1SB              |
| Dimmer Switch Leading Edge                                   | WMGSD1L               | WMGSD1LB              |
| Dimmer Switch Trailing Edge                                  | WMGSD1T               | WMGSD1TB              |
| Red Indicator  | WMINDRED              | WMINDREDB             |
| 2 Way & Centre Off Latching Switch                           | WMGS13L               | WMGS13LB              |
| 2 Way & Centre Off Latching Switch Red Rocker                | WMGS13LR              | -                     |
| 2 Way & Centre Off Retractive Switch                         | WMGS13R               | WMGS13RB              |
| 2 Way & Centre Off Retractive Switch Red Rocker              | WMGS13RR              | -                     |
| 13A Fused Connection Unit Unswitched with LED                | WMGSU83N              | -                     |



| Printed 'Boiler'          | WMGSDP2/BOI | -            |
|---------------------------|-------------|--------------|
| Printed 'Cooker Hood'     | WMGSDP2/CHD | WMGSDP2B/CHD |
| Printed 'Dishwasher'      | WMGSDP2/DW  | WMGSDP2B/DW  |
| Printed 'Extract Fan'     | WMGSDP2/EF  | WMGSDP2B/EF  |
| Printed 'Fridge Freezer'  | WMGSDP2/FF  | WMGSDP2B/FF  |
| Printed 'Freezer'         | WMGSDP2/FRE | WMGSDP2B/FRE |
| Printed 'Fridge'          | WMGSDP2/FRI | WMGSDP2B/FRI |
| Printed 'Hob'             | WMGSDP2/HB  | WMGSDP2B/HB  |
| Printed 'Heating'         | WMGSDP2/HTG | WMGSDP2B/HTG |
| Printed 'Microwave'       | WMGSDP2/MW  | WMGSDP2B/MW  |
| Printed 'Micro Wave'      | WMGSDP2MW2  | -            |
| Printed 'Tumble Dryer'    | WMGSDP2/TD  | WMGSDP2B/TD  |
| Printed 'Waste Disposal'  | WMGSDP2/WD  | WMGSDP2B/WD  |
| Printed 'Washing Machine' | WMGSDP2/WM  | WMGSDP2B/WM  |
| Printed 'Oven'            | WMGSDP2/OV  | WMGSDP2B/OV  |
| Printed 'Wine Cooler'     | WMGSDP2/WC  | WMGSDP2B/WC  |
| Printed 'Hot Water'       | WMGSDP2/HW  | WMGSDP2B/HW  |
| Printed 'Coffee Maker'    | WMGSDP2/CM  | WMGSDP2B/CM  |
| Printed 'Hot Drawer'      | WMGSDP2/HD  | WMGSDP2B/HD  |
| Printed 'Fan Boost'       | WMGSDP2/FB  | WMGSDP2B/FB  |
| Printed 'Outside Light'   | WMGSDP2/OL  | -            |
| Printed 'Outside Socket'  | WMGSDP2/OS  | -            |
| Printed 'Plinth Heater'   | WMGSDP2/PH  | -            |



WMGSDP2/CHD



WMGSDP2/EF

### **Grid Switches with LED Indicator - Printed**

- Complies with BS EN 60669-1:2018 switches, BS 5733 fuse carrier.
- Shallowest switch modules which clip in from the front for ease of installation and maintenance.
- Terminal screw can be accessed with modules clipped into frames.
- Frames locate to finished wall level.
- Frames clip together to ease alignment for 6 gang and 8 gang applications.
- Suitable for SBL circuits to a maximum of 250 W SBL
- We also offer a bespoke printing service for your individual requirements. Please contact our Sales Service Centre on 01952 675612 for further details.

| Description  | Cat ref. White Insert | Cat ref. Black Insert |
|--|-----------------------|-----------------------|
| 20A 1 Way Double Pole Grid Switches with LED Indicator - Printed |                       |                       |
| Printed 'Cooker Hood'  | WMGSDP2N/CHD          | WMGSDP2NB/CHD         |
| Printed 'Dishwasher'   | WMGSDP2N/DW           | WMGSDP2NB/DW          |
| Printed 'Extract Fan'  | WMGSDP2N/EF           | WMGSDP2NB/EF          |
| Printed 'Fridge Freezer'   | WMGSDP2N/FF           | WMGSDP2NB/FF          |
| Printed 'Freezer'  | WMGSDP2N/FRE          | WMGSDP2NB/FRE         |
| Printed 'Fridge'   | WMGSDP2N/FRI          | WMGSDP2NB/FRI         |
| Printed 'Hob'  | WMGSDP2N/HB           | WMGSDP2NB/HB          |
| Printed 'Heating'  | WMGSDP2N/HTG          | WMGSDP2NB/HTG         |
| Printed 'Microwave'  | WMGSDP2N/MW           | WMGSDP2NB/MW          |
| Printed 'Tumble Dryer'   | WMGSDP2N/TD           | WMGSDP2NB/TD          |
| Printed 'Waste Disposal'   | WMGSDP2N/WD           | WMGSDP2NB/WD          |
| Printed 'Washing Machine'  | WMGSDP2N/WM           | WMGSDP2NB/WM          |
| Printed 'Oven'   | WMGSDP2N/OV           | -                     |
| Printed 'Outside Light'  | WMGSDP2N/OL           | -                     |
| Printed 'Outside Socket'   | WMGSDP2N/OS           | -                     |
| Printed 'Plinth Heater'  | WMGSDP2N/PH           | -                     |



WMGSDP2N/CHD



WMGSDP2N/DW



WMGSDP2N/EF





WPP1EUW



WPP1EU

# **Metalclad Euro Plates**

### Characteristics:

- Characteristics:
   Carrier plates facilitate installation of industry standard modular data outlets.
   Easy to configure for all applications.
   Quick release of modules for maintenance.
   Available as plate only for installation with standard wall box.

| Description         | Cat ref. Plate Only | Cat ref. With Backbox<br>Without Knockouts | Cat ref. With Backbox<br>With Knockouts |
|---------------------|---------------------|--|---|
| Euro Plates White   |                     |  |   |
| 1 Module Euro Plate | WPP1EUW             | -  | -                                       |
| 2 Module Euro Plate | WPP2EUW             | -  | -                                       |
| 4 Module Euro Plate | WPP4EUW             | -  | -                                       |
| Euro Plates Grey    |                     |  |   |
| 1 Module Euro Plate | WPP1EU              | WPP1EUB                                    | WPP1EUBKO                               |
| 2 Module Euro Plate | WPP2EU              | WPP2EUB                                    | WPP2EUBKO                               |
| 4 Module Euro Plate | WPP4EU              | WPP4EUB                                    | WPP4EUBKO                               |



WMMBTM WMMSAT



WMMQXB

# **Euro Style Modules**

| Description  | Mod Width | Cat ref. (White) | Cat ref. (Black) |
|--|-----------|------------------|------------------|
| BT Telephone Master Euromodule                           | 1         | WMMBTM           | WMMBTMB          |
| BT Telephone Secondary Euromodule                        | 1         | WMMBTS           | WMMBTSB          |
| RJ11 - Modem Euromodule                                  | 1         | WMMRJ11          | WMMRJ11B         |
| RJ45 - Cat 6 UTP Euromodule                              | 1         | WMMRJ45          | WMMRJ45B         |
| Phono Plugs - Red/Black - Gold Plated Euromodule         | 1         | WMMPP            | -                |
| Speaker Terminal Posts - Gold Plated Euromodule          | 1         | WMMSP            | -                |
| Single IEC Female Non Isolated Euromodule                | 1         | WMMTVF           | WMMTVFB          |
| Single IEC Male Non Isolated Euromodule                  | 1         | WMMTVM           | WMMTVMB          |
| Single Satellite F Connector Euromodule                  | 1         | WMMSAT           | WMMSATB          |
| Single Blank Euromodule                                  | 1         | WMMB             | WMMBB            |
| PIR Occupancy Sensor Euromodule 5m                       | 1         | WMMPIR05X        | -                |
| PIR Occupancy Sensor Euromodule 10m                      | 1         | WMMPIR10X        | -                |
| HDMI Module  | 2         | WMMHDMI          | WMMHDMIB         |
| Triplexer - TV, Satellite & FM Radio Euromodule          | 2         | WMMTX            | WMMTXB           |
| Quadplexer - TV, Satellite, FM Radio & Return Euromodule | 2         | WMMQX            | WMMQXB           |



# **Metalclad Back Boxes**

| Description          | Cat ref. With Backbox<br>Without Knockouts | Cat ref. With Backbox<br>With Knockouts |
|----------------------|--|---|
| Accessories White    |  |   |
| Single Backbox       | WPB140W                                    | WPB140KOW                               |
| Twin Backbox         | WPB240W                                    | WPB240KOW                               |
| Two Row Twin Backbox | WPB6840W                                   | WPB6840KOW                              |
| Accessories Grey     |  |   |
| Single Backbox       | WPB140                                     | WPB140KO                                |
| Twin Backbox         | WPB240                                     | WPB240KO                                |
| Two Row Twin Backbox | WPB6840                                    | WPB6840KO                               |



WPB140W



WPB140KO

# **Metalclad Blank Plates**

| Description        | Cat ref. Plate Only | Cat ref. With Backbox<br>Without Knockouts | Cat ref. With Backbox<br>With Knockouts |
|--------------------|---------------------|--|---|
| Blank Plates White |                     |  |   |
| Single Blank Plate | WPP1W               | -  | -                                       |
| Twin Blank Plate   | WPP2W               | -  | -                                       |
| Blank Plates Grey  |                     |  |   |
| Single Blank Plate | WPP1                | WPP1B                                      | WPP1BKO                                 |
| Twin Blank Plate   | WPP2                | WPP2B                                      | WPP2BKO                                 |



WPP1W



WPP1





WXPPS12

### **Wall Switches**

#### Characteristics:

- IP66 rating conforms to BS EN 60529: 1992.
- Functional products tested and certified to BS EN 60669-1:2018, a.c. only.
- Robust and rugged enclosures designed to withstand the elements.
  Suitable for SBL circuits to a maximum of 100 W SBL for 10A and 250W SBL for 20AX
- Cable entries: 90 x 90 = 4x20, 1x20 & 1x25

|                                      | Dimensions (mm) |          |
|--------------------------------------|-----------------|----------|
| Description                          | (W x H)         | Cat ref. |
| 10AX 1 Gang 2 Way Switch             | 90 x 90         | WXPPS12  |
| 10AX 2 Gang 2 Way Switch             | 90 x 90         | WXPPS22  |
| 20AX Double Pole 1 Gang 1 Way Switch | 90 x 90         | WXPDP84  |
| 10A 1 Gang Bell Push Switch          | 90 x 90         | WXPPS12B |



WXPSS82

### **Socket Outlets**

### Characteristics:

- IP66 rating conforms to BS EN 60529: 1992.
- Functional products tested and certified to BS 1363 Part 2, a.c. only.
- Robust and rugged enclosures designed to withstand the elements.
- Unique double hinge allows lid to open a full 180 degrees.
- Fixing point for padlock.
- Cable entries: 103 x 116.5 = 4x20, 1x20 & 1x25 164 x 116.5 = 6x20, 1x20 & 1x25

|  | Difficiations (min) |          |
|--|---------------------|----------|
| Description                              | (W x H)             | Cat ref. |
| 13A 1 Gang Double Pole Unswitched Socket | 103 x 116.5         | WXPS81   |
| 13A 1 Gang Double Pole Switched Socket   | 103 x 116.5         | WXPSS81  |
| 13A 2 Gang Double Pole Unswitched Socket | 164 x 116.5         | WXPS82   |
| 13A 2 Gang Double Pole Switched Socket   | 164 x 116.5         | WXPSS82  |



WXPSSU83FO

# **Fused Connection Units**

### Characteristics:

- IP66 rating conforms to BS EN 60529: 1992.
- Functional products tested and certified to BS 1363-4.
- Robust and rugged enclosures designed to withstand the elements.
- Unique double hinge allows lid to open a full 180 degrees
- Single screw fast fix cable clamp, accommodates up to 2.5mm² flexible cord.
- Fixing point for padlock.
- Cable entries: 103 x 116.5 = 4x20, 1x20 & 1x25

|   | Dimensions (mm) |            |
|---|-----------------|------------|
| Description   | (W x H)         | Cat ref.   |
| 13A Double Pole Fused Connect Unit with Flex Outlet | 103 x 116.5     | WXPSSU83FO |



WXPSS81EV

# **Electric Vehicle Socket Outlet**

- IP66 rating conforms to BS EN 60529 : 1992.
- Functional products tested and certified to BS 1363 Part 2, a.c. only.
- Robust and rugged enclosures designed to withstand the elements.
- Unique double hinge allows lid to open a full 180 degrees.
- Fixing point for padlock.
- Cable entries:  $103 \times 116.5 = 4x20$ , 1x20 & 1x25

| Description                            | Dimensions (mm) |           |
|--|-----------------|-----------|
|  | (W x H)         | Cat ref.  |
| 13A 1 Gang Double Pole Switched Socket | 103 x 116.5     | WXPSS81EV |



# Traditional, Maintenance Free, Downlighter, Adaptable

### **Maintenance Free Junction Box**

### **Characteristics:**

- Complies with BS EN 60670-22.
- Suitable for use in inaccessible areas.
- Spring fit terminals do not relax over time.
- Four separate cable terminations per connector.
- Comes complete with incoming and outgoing cable clamps.
- Junction box selection chart see page 61.

| Description                        | Terminal capacity                  | Pack qty. | Cat ref. |
|------------------------------------|------------------------------------|-----------|----------|
| Maintenance Free 32A - 3 Terminals | 4 x 4mm <sup>2</sup> x (0.5 - 4.0) | 10        | J803     |
| Maintenance Free 20A - 4 Terminals | 4 x 4mm <sup>2</sup> x (0.5 - 4.0) | 10        | J804     |



J804

# **Downlighter Junction Box**

### Characteristics:

- Comes complete with incoming and outgoing cable clamps to prevent strain on terminations.
- Three plate terminals with separate terminals for flexible cords.
- Complies with BS EN 60670-22.
- Fits through a 58mm diameter hole.
- 3 plate terminal style with captive terminal screws.
- Separate terminals for flexible cords.
- Current rating: 16 Amp.
- Junction box selection chart see page 61.



J501

| Description              | Terminal capacity                    | Pack qty. | Cat ref. |
|--------------------------|--------------------------------------|-----------|----------|
| Downlighter Junction Box | 3 x (3 x 1.5mm²)<br>1 x (2 x 1.5mm²) | 10        | J501     |

### **Traditional Junction Box**

### Characteristics:

- Complies with BS EN 60670-22.
- Slot terminals are ideal for taking spurs off uncut ring or loop circuit cables.
- Solid machined brass terminals.
- Junction box covers secured by single centre screws.
- Junction box selection chart see page 61.

| Description   | Terminal capacity (mm²) | Pack qty. | Cat ref. |
|---|-------------------------|-----------|----------|
| Knockout Slot Terminal Junction Box 20A 4 Terminal        | 3 x 1.5                 | 10        | J201     |
| Selective Entry Slot Terminal Junction Box 20A 4 Terminal | 3 x 1.5                 | 10        | J301     |
| Selective Entry Slot Terminal Junction Box 30A 3 Terminal | 4 x 2.5                 | 10        | J401     |
| Selective Entry Slot Terminal Junction Box 20A 6 Terminal | 3 x 1.5                 | 10        | J601     |



J201

### Junction / Adaptable Box

- Junction box cover secured by two screws
- Accepts 16mm x 16mm and /or 16mm x 25mm mini-trunking.
- Junction box selection chart see page 61.

| Description  | Terminal capacity | Pack qty. | Cat ref. |
|--------------|-------------------|-----------|----------|
| No Terminals | _                 | 10        | J701     |





SEL212



SEL354



# Safety Lampholders

### **Characteristics:**

- Complies with BS EN 7895. T2 heat resistance rating: 210°C.
- Automatically disconnect power at the contacts when the lamp is removed.
- 50.8mm fixing centres for non-access versions. Use with mounting blocks MB326E/MT.
   Body angle of angled battens set at 30°.
   Access lampholders have integral RL624 ceiling rose base and heat resisting PVC tails.

| Description  | Pack qty. | Cat ref. |
|--|-----------|----------|
| Safety Bayonet Cap Cord Grip Lampholders                                 |           |          |
| Cord Grip Lampholders - Short Skirt                                      | 20        | SEL212   |
| Safety Straight Batten Lampholders                                       |           |          |
| Three Terminal - Home Office Shield                                      | 20        | SEL354   |
| Safety Access Batten Lampholders   |           |          |
| Straight 2 Terminal Body, 3 Terminal and Earth Base - Home Office Shield | 10        | SEL96T   |
| Angled 2 Terminal Body, 3 Terminal and Earth Base - Home Office Shield   | 10        | SEL106T  |
| Safety Access Batten Lampholder with Safety Cover                        |           |          |
| Batten Lampholder with Safety Cover                                      | 10        | SEL96TSC |



624SEL212/6

# Safety Pendants Sets with Access Ceiling Rose

- Pendant set complies with BS EN 60598-1.
- Capacity of each terminal:  $3 \times 1.00 \text{mm}^2$  conductor.
- Barriers between terminals.
- Flexible pendant cord restraining hooks.
- Fixing centres 50.8mm.
- Feet on base to aid mounting on uneven surfaces.
- Three separate knockouts accept 1, 2 or 3 x 1.5mm² conductors.
- Optional halo **RL602**.

| Description  | Pack qty. | Cat ref.     |
|--|-----------|--------------|
| Safety Pendants Sets with Access Ceiling Rose          |           |              |
| Pendant Set 6" - Short Skirt                           | 10        | 624SEL212/6  |
| Pendant Set 9" - Short Skirt                           | 10        | 624SEL212/9  |
| Pendant Set 12" - Short Skirt                          | 10        | 624SEL212/12 |
| Pendant Set with Access Ceiling Rose with Safety Cover |           |              |
| Pendant Set 6" with Safety Cover                       | 10        | 624SEL212SC6 |



# **Super Access Terminal Bank Type Ceiling Rose**

### Characteristics:

- Capacity of each terminal: 3 x 1.00mm<sup>2</sup> conductor
- Common base with 'access' batten lampholders.
- Barriers between terminals.
- Flexible pendant cord restraining hooks.
- Fixing centres 50.8mm.
- Feet on base to aid mounting on uneven surfaces.
   Three separate knockouts accept 1, 2 or 3 x 1.5mm² conductors.
- Optional halo **RL602** (see below)

| Description     | Dimensions            | Pack qty. | Cat ref. |
|-----------------|-----------------------|-----------|----------|
| Three Terminals | 81 Diameter x 26      | 10        | RL624    |
|                 | (halo = 108mm diamete | r)        |          |

# **Mounting Blocks**

### Characteristics:

- Capacity of earth terminal for mounting blocks:  $3 \times 1.5 \text{mm}^2$ .
- Cable knockout entries: MB326E/MT centrally in base. Four on periphery will accept 16mm x 16mm or 16mm x 25mm mini trunking.

| Description                            | Dimensions | Pack qty. | Cat ref.  |
|--|------------|-----------|-----------|
| Round Mounting Box with Earth Terminal | 81 x 19    | 20        | MB326E/MT |
| Round Surface Box 30mm Deep            | 84 x 30    | 10        | MB2       |



MB326E/MT

### **Lampholder Skirts**

### Characteristics:

- Suitable for use with any lampholder or batten lampholder.

| Description        | Pack qty. | Cat ref. |
|--------------------|-----------|----------|
| Short Skirt        | 50        | HAL70    |
| Home Office Shield | 50        | HAL72    |

### Halo

| Description           | Pack qty. | Cat ref. |
|-----------------------|-----------|----------|
| Halo (108mm Diameter) | 20        | RL602    |



RL602



| Product<br>Reference | Product Description  | Standard Surface<br>Box Reference | Deep Surface Box<br>Reference |
|----------------------|--|-----------------------------------|-------------------------------|
| WMBTM                | BT Master Telephone Outlet   | WMPB1/28                          | WMPB1/46                      |
| WMBTS                | BT Secondary Telephone Outlet  | WMPB1/28                          | WMPB1/46                      |
| WMCC50               | 50A Cooker Control Unit  | WMPB2/46CC                        | N/A                           |
| WMCC50N              | 50A Cooker Control Unit with LED Indicator                                   | WMPB2/46CC                        | N/A                           |
| WMDP50N              | 50A Double Pole Switch 1 Gang with LED Indicator                             | WMPB1/46                          | N/A                           |
| WMDP50VN             | 50A Double Pole Switch 2 Gang Vertical with LED Indicator                    | WMPB2/46                          | N/A                           |
| WMDP84               | 20A Double Pole Switch   | WMPB1/28                          | WMPB1/46                      |
| WMDP84FO             | 20A Double Pole Switch with Flex Outlet                                      | WMPB1/28                          | WMPB1/46                      |
| WMDP84FON            | 20A Double Pole Switch with LED Indicator & Flex Outlet                      | WMPB1/28                          | WMPB1/46                      |
| WMDP84N              | 20A Double Pole Switch with LED Indicator                                    | WMPB1/28                          | WMPB1/46                      |
| WMDP85FON            | 20A Double Pole Switch with LED Indicator & Flex Outlet Printed Water Heater | WMPB1/28                          | WMPB1/46                      |
| WMDP85N              | 20A Double Pole Switch with LED Indicator Printed Water Heater               | WMPB1/28                          | WMPB1/46                      |
| WMDS1                | 1 Gang Dimmer  | WMPB1/28                          | WMPB1/46                      |
| WMDS2                | 2 Gang Dimmer  | WMPB1/28                          | WMPB1/46                      |
| WMDS3                | 3 Gang Dimmer  | WMPB2/28                          | WMPB2/46                      |
| WMDS4                | 4 Gang Dimmer  | WMPB2/28                          | WMPB2/46                      |
| WMDX                 | Double TV & FM/DAB CO-AX Socket Outlet                                       | WMPB1/28                          | WMPB1/46                      |
| WMP1                 | Single Blank Plate   | WMPB1/20                          | WMPB1/28                      |
| WMP2                 | Twin Blank Plate   | WMPB2/28                          | N/A                           |
| WMP2FO               | Flex Outlet Plate 20A  | WMPB1/20                          | WMPB1/28                      |
| WMP50FO              | Cooker Cable Outlet with Terminals   | WMPB1/46                          | N/A                           |
| WMPS11               |  | WMPB1/20                          | WMPB1/28                      |
| WMPS12               | 10AX 1 Gang 1 Way Wall Switch  |                                   |                               |
|                      | 10AX 1 Gang 2 Way Wall Switch  | WMPB1/20                          | WMPB1/28                      |
| WMPS12R              | Push Switch  | WMPB1/20                          | WMPB1/28                      |
| WMPS12RB             | Push Switch with Bell Symbol   | WMPB1/20                          | WMPB1/28                      |
| WMPS12W              | 10AX 1 Gang 2 Way Wall Switch Wide Rocker                                    | WMPB1/20                          | WMPB1/28                      |
| WMPS16               | Intermediate Switch  | WMPB1/20                          | WMPB1/28                      |
| WMPS22               | 10AX 2 Gang 2 Way Wall Switch  | WMPB1/20                          | WMPB1/28                      |
| WMPS22W              | 10AX 2 Gang 2 Way Wall Switch Wide Rocker                                    | WMPB1/20                          | WMPB1/28                      |
| WMPS32               | 10AX 3 Gang 2 Way Wall Switch  | WMPB1/20                          | WMPB1/28                      |
| WMPS3PI              | 3 Pole Isolator Switch   | WMPB1/20                          | WMPB1/28                      |
| WMPS3PIF             | 3 Pole Isolator Switch with Fan Symbol                                       | WMPB1/20                          | WMPB1/28                      |
| WMPS42               | 10AX 4 Gang 2 Way Wall Switch  | WMPB2/28                          | WMPB2/28                      |
| WMQX                 | Quadplexer TV & FM/DAB & SAT1 & SAT2   | WMPB1/28                          | WMPB1/46                      |
| WMRJ11               | RJ11 Socket  | WMPB1/28                          | WMPB1/46                      |
| WMRJ45               | RJ45 Socket  | WMPB1/28                          | WMPB1/46                      |
| WMS51                | 5A 1 Gang Unswitched Socket  | WMPB1/28                          | WMPB1/46                      |
| WMS81                | 13A 1 Gang Unswitched Socket   | WMPB1/28                          | WMPB1/46                      |
| WMS82                | 13A 2 Gang Unswitched Socket Dual Earth                                      | WMPB2/28                          | WMPB2/46                      |
| WMSAT                | Single F Type Satellite Outlet Screened                                      | WMPB1/28                          | WMPB1/46                      |
| WMSO100              | 115/230V Shaver Outlet   | WMPB2/46                          | N/A                           |
| WMSS81               | 1 Gang Double Pole Switched Socket   | WMPB1/28                          | WMPB1/46                      |
| WMSS82               | 2 Gang Double Pole Switched Socket Dual Earth                                | WMPB2/28                          | WMPB2/46                      |
| WMSS82O              | 2 Gang Double Pole Switched Outlet Outboard Rockers                          | WMPB2/28                          | WMPB2/46                      |
| WMSSU83              | 13A Fused Connection Unit Switched   | WMPB1/28                          | WMPB1/46                      |
| WMSSU83FO            | 13A Fused Connection Unit Switched with Flex Outlet                          | WMPB1/28                          | WMPB1/46                      |
| WMSSU83FON           | 13A Fused Connection Unit Switched with LED Indicator & Flex Outlet          | WMPB1/28                          | WMPB1/46                      |
| WMSSU83N             | 13A Fused Connection Unit Switched with LED Indicator                        | WMPB1/28                          | WMPB1/46                      |
| WMSU83               | 13A Fused Connection Unit Unswitched   | WMPB1/28                          | WMPB1/46                      |
| WMSU83FO             | 13A Fused Connection Unit Unswitched with Flex Outlet                        | WMPB1/28                          | WMPB1/46                      |
| WMTVF                | Single CO-AX TV Socket Outlet Female   | WMPB1/28                          | WMPB1/46                      |
| WMTVM                | Single CO-AX TV Socket Outlet Male   | WMPB1/28                          | WMPB1/46                      |
| WMTX                 | TriplexerTV & FM/DAB & SAT Outlet  | WMPB1/28                          | WMPB1/46                      |



|                             |        | Maximum             | number of c         | onductors pe        | r terminal (So      | lid or Strande      | ed conductors        | s BS 6004) |
|-----------------------------|--------|---------------------|---------------------|---------------------|---------------------|---------------------|----------------------|------------|
| Accessory Type              | Rating | 1.0 mm <sup>2</sup> | 1.5 mm <sup>2</sup> | 2.5 mm <sup>2</sup> | 4.0 mm <sup>2</sup> | 6.0 mm <sup>2</sup> | 10.0 mm <sup>2</sup> | 16.0 mm²   |
| Plate & Ceiling Accessories | 10AX   | 4                   | 4                   | 3                   | 2                   | -                   | -                    | -          |
| Dimmer Switches             | 10AX   | 4                   | 3                   | -                   | -                   | -                   | -                    | -          |
| BS 546 Socket Outlet        | 5A     | 3                   | 3                   | 3                   | 2                   | 2                   | -                    | -          |
| Shaver Socket               | 10A    | 3                   | 2                   | 1                   | -                   | -                   | -                    | -          |
| Fused Connection Units      | 13A    | -                   | -                   | 3                   | 2                   | 2                   | -                    | -          |
| BS 1363 Socket Outlets      | 13A    | -                   | -                   | 3                   | 3                   | 2                   | -                    | -          |
| BS546 Socket Outlet         | 15A    | -                   | -                   | 3                   | 3                   | 2                   | -                    | -          |
| Flex Outlet Plates          | 20A    | 5                   | 4                   | 3                   | 2                   | 2                   | -                    | -          |
| Double Pole Switches        | 20A    | -                   | -                   | 3                   | 2                   | 2                   | 1                    | -          |
| Double Pole Switches        | 45/50A | -                   | -                   | -                   | 3                   | 2                   | 1                    | 1          |
| Cooker Control Unit         | 45A    | -                   | -                   | -                   | 3                   | 2                   | 1                    | 1          |
| Cooker Connection Outlet    | 45A    | -                   | -                   | -                   | 2                   | 3                   | -                    | -          |
| Grid Switches               | 20AX   | 4                   | 4                   | 3                   | 2                   | -                   | -                    | -          |

### **Printed Products**

Many of our Sollysta wiring accessories are available with printed options, such as Washing Machine, Dishwasher etc.


For a full list of products generally available from stock please go to www.hager.co.uk/printedproducts

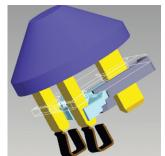
We also offer a bespoke printing service for your individual requirements. Please contact our Sales Service Centre on 01952 675612 for further details.

### **Unique Safety Shutter**

Socket outlets have apertures for plug pins and therefore will have a shutter mechanism that prevents access to live parts unless the earth pin is also present and has been inserted first. This however can be either intentionally or inadvertently defeated by inserting something into the earth pin aperture.

All Sollysta sockets have a unique patented three pin shutter system that not only requires the earth pin to be inserted first, but the simultaneous insertion of the live and neutral pins as well, before the shutter mechanism is activated. This enhances the safety by making it more difficult to defeat the mechanism and therefore reducing the risk of electric shock.





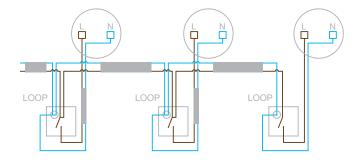
### **Neutral Loop Terminal**

Today it is increasingly likely that there is a decorative light fitting or even downlighters fitted in place of a standard pendant. These fittings are rarely provided with a neutral loop terminal.

It has also become more popular to make the loop connection at the switch. This has the advantage of the connections being accessible and at a more convenient working height.

However, this leaves the problem of terminating the neutral conductor.

One solution is to connect the neutral to a connector block inside the wall box, which takes up extra space. Another is to use the Sollysta light switch which has a unique neutral loop terminal.









The IP rating for all low voltage enclosures up to 1000 V a.c. and 1500 V d.c. is defined in identical fashion by the standards EN 60529 - IEC 529. It comprises the letters IP followed by two character numerals and or additional/supplementary letters.

The first character numeral indicates the degree of protection provided by the enclosure against access to hazardous parts by preventing or limiting the ingress of a part of the human body or an object held by a person and ingress of solid foreign objects.

The first character numeral: Protection against foreign objects

| IP | Description |   |
|----|-------------|---|
| 0  |             | Non-protected                                 |
| 1  |             | Protected against solid objects ≥ than 50mm   |
| 2  |             | Protected against solid objects ≥ than 12.5mm |
| 3  |             | Protected against solid objects ≥ than 2.5mm  |
| 4  | 7           | Protected against solid objects ≥ than 1.0mm  |
| 5  | 7           | Dust-protected                                |
| 6  | 7           | Dust-tight                                    |

The second character numeral indicates the degree of protection provided by the enclosure with respect to harmful effects on the equipment due to the ingress of water. An X signifies that the tests are not applicable to the product.

The second character numeral:

Protection against ingress of water with harmful effects

| IP | Description  |  |
|----|--------------|--|
| 0  |              | Non-protected  |
| 1  | 7            | Protected against vertically falling water drops                                 |
| 2  | F            | Protected against vertically falling water drops when enclosure titled up to 15° |
| 3  | 7            | Protected against spraying water   |
| 4  | 7            | Protected against splashing water  |
| 5  | + 17 +       | Protected against water jets   |
| 6  | <b>* * *</b> | Protected against powerful water jets  |
| 7  | 15 cm        | Protected against the effect of temporary immersion in water                     |
| 8  |              | Protected against continuous immersion in water                                  |

# Additional letter (in option)

Protection of people against access to hazardous parts

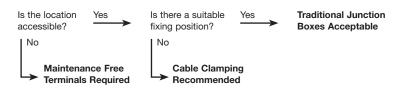
|   | Description   |
|---|---|
| A | Protected against access to hazardous parts with the back of the hand |
| В | Protected against access to hazardous parts with a finger             |
| С | Protected against access to hazardous parts with a tool - ø 2.5mm     |
| D | Protected against access to hazardous parts with a wire - ø 1mm       |

# Additional letter (in option)

Specific information on the product

|   | Description                  |
|---|------------------------------|
| Н | High voltage apparatus       |
| М | Motion during water test     |
| S | Stationary during water test |
| W | Weather conditions           |

# **Junction Box Selection Chart**



| Description                   | N° of Terminals  | Terminal Rating | Reference | Benefits / Considerations                                  |
|-------------------------------|--|-----------------|-----------|--|
| Downlighter Junction Box      | 3 x 3 x 1.5mm <sup>2</sup><br>1 x 2 x 1.5mm <sup>2</sup> | 16A             | J501      | Provided with cable clamps and separate terminals for flex |
| Maintenance Free Junction Box | 3 x 4 x (0.5-4.0mm²)                                     | 32A             | J803      | Suitable for use in inaccessible locations                 |
| Maintenance Free Junction Box | 4 x 4 x (0.5 - 4.0mm²)                                   | 20A             | J804      |  |
|                               | 4  | 20A             | J201      |  |
|                               | 4  | 20A             | J301      | Acceptable for locations which are                         |
| Traditional Junction Boxes    | 3  | 30A             | J401      | accessible   |
|                               | 6  | 20A             | J601      |  |





| <br> |
|------|
|      |
|      |
|      |
|      |
|      |
|      |
|      |
|      |
|      |
|      |
|      |
|      |
|      |
|      |
|      |
|      |
| <br> |
|      |
| <br> |
|      |
|      |
|      |
|      |
|      |
|      |
|      |
| <br> |
|      |
|      |
|      |
|      |
| <br> |
|      |
|      |
|      |
|      |
|      |
|      |
|      |
|      |
|      |
|      |
|      |
| <br> |
|      |
|      |
|      |
|      |
|      |
|      |
|      |
|      |
|      |
|      |
|      |
|      |
|      |
|      |
|      |
|      |
|      |
|      |
|      |
|      |
|      |



| <br> |
|------|
|      |
|      |
|      |
|      |
|      |
|      |
|      |
|      |
|      |



| <br> |
|------|
|      |
|      |
|      |
|      |
|      |
|      |
|      |
|      |
|      |
|      |
|      |
|      |
|      |
|      |
|      |
|      |
| <br> |
|      |
| <br> |
|      |
|      |
|      |
|      |
|      |
|      |
|      |
| <br> |
|      |
|      |
|      |
|      |
| <br> |
|      |
|      |
|      |
|      |
|      |
|      |
|      |
|      |
|      |
|      |
|      |
|      |
|      |
|      |
|      |
|      |
|      |
|      |
|      |
|      |
|      |
|      |
|      |
|      |
|      |
|      |
|      |
|      |
|      |
|      |
|      |
|      |
|      |



**Hager Ltd.** Hortonwood 50 Telford

Shropshire TF1 7FT

Customer Services, Technical, Estimation and Debits: 01952 675675

hager.com/uk sales@hager.co.uk technical@hager.co.uk

# Join our social community



@Hager\_uk



@HagerUK



Hager UK



@HagerukTV



@HagerUK